

Athletics/Track and Field





Division: F_8-11_1				
Bib#	Name	Final Score	Place	
0	Nibbelink, Jaycee Tidal Waves of O'Brien, Lyon & Osceola Co	0 min, 27.78 sec	1st	



Athletics/Track and Field Results Sheets for



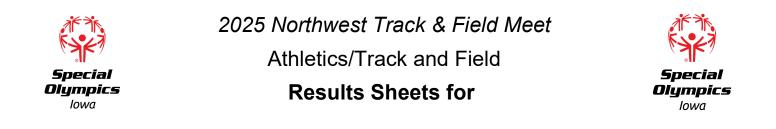
Results Sheets for AT 100M Dash

Divisio	Division: F_12-15_1				
Bib#	Name	Final Score	Place		
0	Lopez, Odilia Orange City MOC-FV	0 min, 21.78 sec	1st		





Divisio	n: F_16-21_1		
Bib#	Name	Final Score	Place
0	Plagge, Hannah Siouxlanders	0 min, 23.09 sec	1st



Divisic	Division: F_16-21_2					
Bib#	Name	Final Score	Place			
0	Konz, Regan Marcus MMCRU Royals	0 min, 25.28 sec	1st			
0	Dacken, Lydia Tidal Waves of O'Brien, Lyon & Osceola Co	0 min, 26.41 sec	2nd			





Divisio	Division: F_22-29_1				
Bib#	Name	Final Score	Place		
0	Janssen, Stevie-Marie Siouxlanders	0 min, 20.18 sec	1st		



Athletics/Track and Field

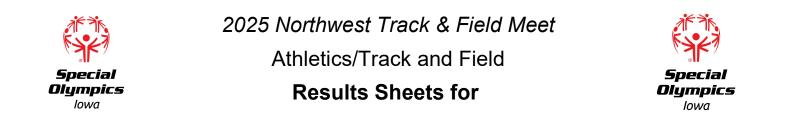


Division: F_22-29_2				
Bib#	Name	Final Score	Place	
0	Schott, Brooklyn Tidal Waves of O'Brien, Lyon & Osceola Co	0 min, 24.59 sec	1st	
0	Runge, Victoria (Tori) Tidal Waves of O'Brien, Lyon & Osceola Co	0 min, 24.78 sec	2nd	





Division: M_8-11_1				
Bib#	Name	Final Score	Place	
0	Rose, Leighland Sioux City Knights	0 min, 20.90 sec	1st	

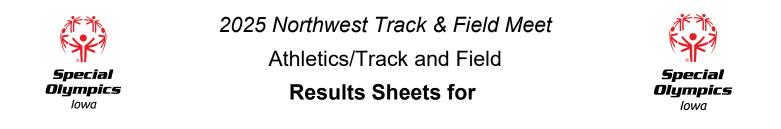


Division: M_8-11_2				
Bib#	Name	Final Score	Place	
0	Spaan, Jonathon Orange City MOC-FV	0 min, 30.75 sec	1st	
0	Spaan, Gabriel Orange City MOC-FV	0 min, 55.87 sec	2nd	





Divisio	Division: M_12-15_1				
Bib#	Name	Final Score	Place		
0	Bailey, Emmett Siouxlanders	0 min, 24.00 sec	1st		

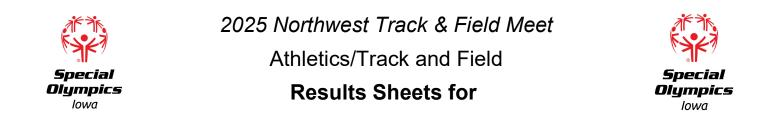


Division: M_12-15_2					
Bib#	Name	Final Score	Place		
0	Morse, Grady Marcus MMCRU Royals	0 min, 18.19 sec	1st		
0	Dillion, Brenton Siouxlanders	0 min, 31.28 sec	2nd		

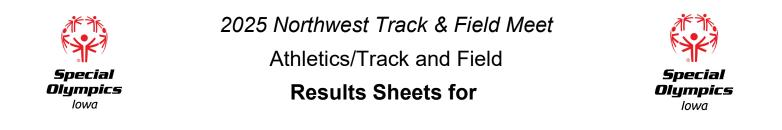




Divisio	Division: M_12-15_3				
Bib#	Name	Final Score	Place		
0	Ankenman, Kaysen Marcus MMCRU Royals	0 min, 19.75 sec	1st		



Divisio	on: M_16-21_1		
Bib#	Name	Final Score	Place
0	Crawford, Jayden Siouxlanders	0 min, 17.50 sec	1st
0	Heck, Colin Siouxlanders	0 min, 19.00 sec	Part



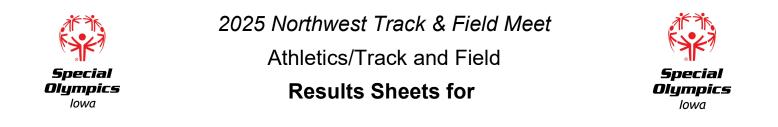
Divisio	Division: M_16-21_2				
Bib#	Name	Final Score	Place		
0	Woodall, Jaxon Sheldon VNU Panthers	0 min, 21.72 sec	1st		
0	Leacox, Davyd Siouxlanders	0 min, 25.29 sec	2nd		



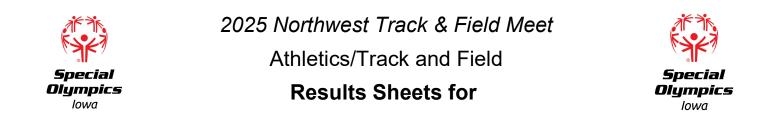
Athletics/Track and Field



Divisio	Division: M_22-29_1				
Bib#	Name	Final Score	Place		
0	Alford, Tanner Tidal Waves of O'Brien, Lyon & Osceola Co	0 min, 19.91 sec	1st		



Divisio	Division: M_22-29_2				
Bib#	Name	Final Score	Place		
0	Janssen, Jesse Lee Jackson Siouxlanders	0 min, 16.46 sec	1st		
0	Brosnan, James Siouxlanders	0 min, 18.57 sec	2nd		




Divisio	Division: M_22-29_3					
Bib#	Name	Final Score	Place			
0	Peterson, Ethan D. Sheldon VNU Panthers	0 min, 16.21 sec	1st			
0	Boyer, Jase Siouxlanders	0 min, 23.16 sec	2nd			



Athletics/Track and Field



Divisio	on: M_22-29_4		
Bib#	Name	Final Score	Place
0	Simons, Jacob Sioux City Knights	0 min, 18.91 sec	1st
0	Provost, Avery Tidal Waves of O'Brien, Lyon & Osceola Co	0 min, 23.29 sec	2nd
0	Rose, Zachary Sioux City Knights	0 min, 24.91 sec	3rd
0	Wilbur, Alex Tidal Waves of O'Brien, Lyon & Osceola Co	0 min, 25.72 sec	4th
0	Leckband, Jonathan Tidal Waves of O'Brien, Lyon & Osceola Co	0 min, 27.66 sec	5th



Divisio	Division: M_30-50_1					
Bib#	Name	Final Score	Place			
0	Pease, Jesse Sioux City Knights	0 min, 15.97 sec	1st			
0	Klimeck, Daniel Sioux City MSS	0 min, 33.00 sec	2nd			





Divisio	n: M_30-50_2		
Bib#	Name	Final Score	Place
0	DeBoer, Dan Sheldon VNU Panthers	0 min, 18.34 sec	1st



Athletics/Track and Field



Divisio	Division: M_30-50_3				
Bib#	Name	Final Score	Place		
0	Vanderburgh, Philip Tidal Waves of O'Brien, Lyon & Osceola Co	0 min, 39.06 sec	1st		



Athletics/Track and Field

Results Sheets for

AT 100M Walk




Divisic	Division: F_16-21_1				
Bib#	Name	Final Score	Place		
0	Lyman, Lizzie Denison Wesco Ind	0 min, 41.63 sec	1st		
0	Smith, Karma Tidal Waves of O'Brien, Lyon & Osceola Co	0 min, 42.75 sec	2nd		

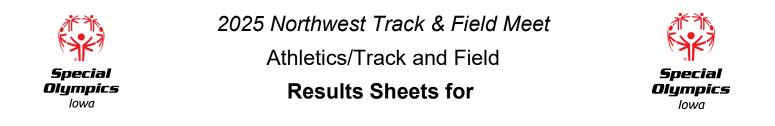




Divisio	n: F_22-29_1		
Bib#	Name	Final Score	Place
0	Seyler, Selena Siouxlanders	0 min, 43.84 sec	1st



Divisio	Division: F_22-29_2					
Bib#	Name	Final Score	Place			
0	Coate, Kaelynn Denison Wesco Ind	0 min, 42.56 sec	1st			
0	Lampe, Tiffany Siouxlanders	0 min, 55.50 sec	2nd			

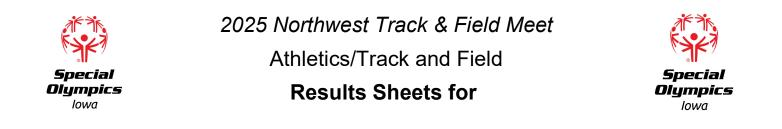


Division: F_22-29_3				
Bib#	Name	Final Score	Place	
0	Van Ravenswaay, Cameryn Sheldon VNU Panthers	0 min, 42.88 sec	1st	
0	Meeves, Brooke Denison Wesco Ind	0 min, 53.06 sec	2nd	
0	Henschen, Jayde Denison Wesco Ind	0 min, 55.91 sec	3rd	

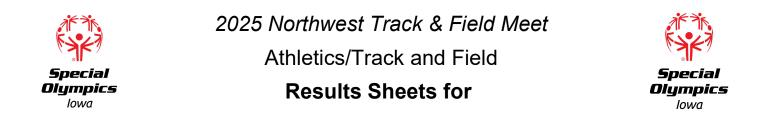




Divisio	n: F_22-29_4		
Bib#	Name	Final Score	Place
0	Hayungs, Emily Siouxlanders	0 min, 47.59 sec	1st



Division: F_30-50_1				
Bib#	Name	Final Score	Place	
0	Copple, Jessica Sioux City Knights	0 min, 39.72 sec	1st	
0	Boote, Linda Siouxlanders	0 min, 42.90 sec	2nd	



Divisio	Division: F_30-50_2				
Bib#	Name	Final Score	Place		
0	Johanson, Heather Siouxlanders	0 min, 52.37 sec	1st		
0	Block, Amanda Denison Wesco Ind	0 min, 52.43 sec	2nd		
0	Johnson, Naomi Siouxlanders	0 min, 55.34 sec	3rd		
0	Herbst, Marisa Siouxlanders	0 min, 55.69 sec	4th		



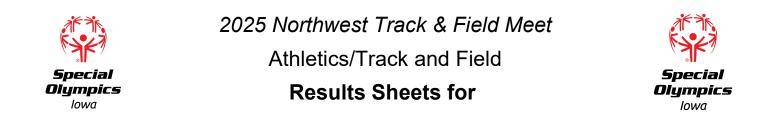


Divisio	n: F_30-50_3		
Bib#	Name	Final Score	Place
0	Schwebach, Paula Siouxlanders	1 min, 6.75 sec	1st

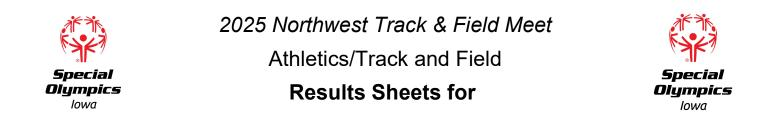




Divisio	n: F_30-50_4		
Bib#	Name	Final Score	Place
0	Gabhart, Katie Siouxlanders	1 min, 42.34 sec	1st



Division: F_51_1				
Bib#	Name	Final Score	Place	
0	Van Sloten, Susan Siouxlanders	0 min, 42.75 sec	1st	
0	Swoyer, Mary Sheldon VNU Panthers	0 min, 44.21 sec	2nd	



Division: F_51_2				
Bib#	Name	Final Score	Place	
0	Wishman, Toni Denison Wesco Ind	0 min, 52.71 sec	1st	
0	Wishman, Teresa Denison Wesco Ind	0 min, 54.88 sec	2nd	



Athletics/Track and Field




Divisio	n: F_51_3		
Bib#	Name	Final Score	Place
0	Menard, Christine Tidal Waves of O'Brien, Lyon & Osceola Co	1 min, 25.44 sec	1st



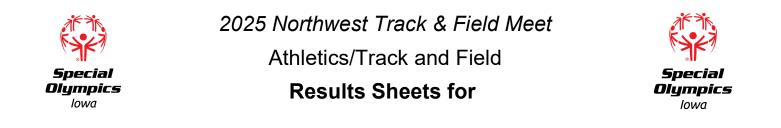
Athletics/Track and Field



Divisio	n: M_16-21_1		
Bib#	Name	Final Score	Place
0	Arends, Talon Tidal Waves of O'Brien, Lyon & Osceola Co	1 min, 13.69 sec	1st



Division: M_22-29_2				
Bib#	Name	Final Score	Place	
0	Quezada-Smith, Anoli Sioux City Knights	0 min, 32.44 sec	1st	
0	Jovel, Joshua Denison Wesco Ind	0 min, 42.14 sec	2nd	



Divisio	Division: M_22-29_3					
Bib#	Name	Final Score	Place			
0	Blunk, Jacob Denison Wesco Ind	0 min, 46.44 sec	1st			
0	Hutton, Joe Sioux City Knights	0 min, 46.50 sec	2nd			





Divisio	n: M_30-50_1		
Bib#	Name	Final Score	Place
0	Byker, Lucas Siouxlanders	0 min, 44.40 sec	1st





Divisio	n: M_30-50_2		
Bib#	Name	Final Score	Place
0	Boeck, Ryan Denison Wesco Ind	1 min, 0.13 sec	1st





Divisio	n: M_30-50_3		
Bib#	Name	Final Score	Place
0	Dreeszen, Robin Sioux City Knights	0 min, 40.03 sec	1st





Divisio	n: M_51_1		
Bib#	Name	Final Score	Place
0	Swearingen, Daniel Denison Wesco Ind	0 min, 50.15 sec	1st



Athletics/Track and Field

Results Sheets for

AT 1500M Run



Divisio	n: F_16-21_1		
Bib#	Name	Final Score	Place
0	Younie, Catie Cherokee Schools	9 min, 38.68 sec	1st



Athletics/Track and Field Results Sheets for AT 200M Dash



Divisio	n: F_22-29_1		
Bib#	Name	Final Score	Place
0	Cvrk, Abigail Sioux City Knights	0 min, 49.06 sec	1st



Athletics/Track and Field

Results Sheets for

AT 200M Dash



Divisio	n: M_12-15_1		
Bib#	Name	Final Score	Place
0	Nibbelink, Aiden Tidal Waves of O'Brien, Lyon & Osceola Co	0 min, 46.35 sec	1st



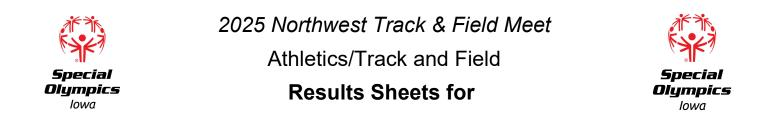


Divisio	n: M_16-21_1		
Bib#	Name	Final Score	Place
0	Millikan, Jacob (Jake) Sioux City Knights	0 min, 48.09 sec	1st





Divisio	n: M_22-29_1		
Bib#	Name	Final Score	Place
0	Peterson, Jeremiah Sioux City Knights	0 min, 44.90 sec	1st



Divisio	Division: M_22-29_2					
Bib#	Name	Final Score	Place			
0	Sutton, Benjamin Sioux City Knights	0 min, 55.09 sec	1st			
0	Loghry, Braeden Sioux City Knights	0 min, 59.59 sec	2nd			



Athletics/Track and Field

Results Sheets for

AT 25M Push Me Please



Divisio	n: F_12-15_1		
Bib#	Name	Final Score	Place
0	Davelaar, Paisley Sioux Center Comm School	0 min, 33.59 sec	1st



Athletics/Track and Field

Results Sheets for

AT 25M Walk



Divisio	Division: F_51_1					
Bib#	Name	Final Score	Place			
0	Barnes, Teresa Lynn Denison Wesco Ind	0 min, 18.81 sec	1st			
0	Fineran, Diane Denison Wesco Ind	0 min, 26.32 sec	2nd			





Divisio	n: M_30-50_1		
Bib#	Name	Final Score	Place
0	Juelfs, Michael Sioux City Parkview	0 min, 11.84 sec	1st





Divisio	n: M_51_1		
Bib#	Name	Final Score	Place
0	Steffen, William Denison Wesco Ind	0 min, 22.40 sec	1st





Divisio	n: M_51_2		
Bib#	Name	Final Score	Place
0	Daniels, Alfred Sioux City Parkview	0 min, 11.81 sec	1st



Athletics/Track and Field **Results Sheets for**



AT 400M Dash

Divisio	Division: M_22-29_1				
Bib#	Name	Final Score	Place		
0	Betsworth, Mitchell Sioux City Knights	1 min, 35.15 sec	1st		



Athletics/Track and Field **Results Sheets for**



AT 400M Dash

M_30-50_1 Division: Bib# Name **Final Score Place** 0 Pease, Jesse 1 min, 13.00 sec 1st Sioux City Knights



Athletics/Track and Field

Results Sheets for

AT 400M Race Walk



Division: F_16-21_1					
Bib#	Name	Final Score	Place		
0	Collins, Alexsys Sioux City Knights	3 min, 19.56 sec	1st		



Athletics/Track and Field

Results Sheets for

AT 50M Dash



Divisio	n: F_8-11_1		
Bib#	Name	Final Score	Place
0	Marquez, Fernanda Sioux Center Comm School	0 min, 16.44 sec	1st



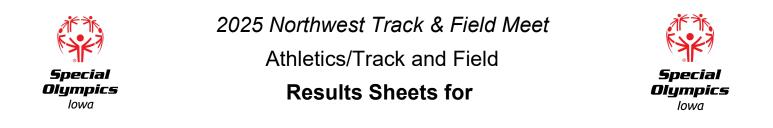
Athletics/Track and Field

Results Sheets for

AT 50M Dash



Divisio	Division: F_12-15_1				
Bib#	Name	Final Score	Place		
0	Benson, Mercedes Sioux City MSS ICF	0 min, 11.06 sec	1st		




Divisio	Division: F_12-15_2				
Bib#	Name	Final Score	Place		
0	Pencil, Amara Orange City MOC-FV	0 min, 15.18 sec	1st		
0	Mckenney, Ashley Hawarden West Sioux	0 min, 16.06 sec	2nd		
0	Van Wyk, Jia Orange City MOC-FV	0 min, 18.00 sec	3rd		
0	Bouza, Ruby Hawarden West Sioux	0 min, 53.66 sec	4th		




Athletics/Track and Field



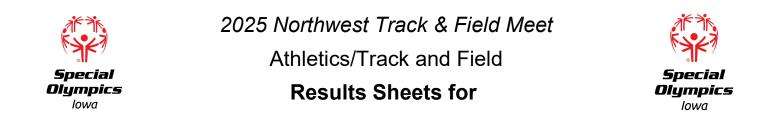
Division: F_12-15_3				
Bib#	Name	Final Score	Place	
0	Vermeer, Rose Sioux Center Comm School	0 min, 40.00 sec	1st	



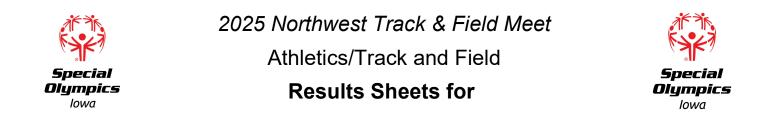
Divisio	Division: F_16-21_1					
Bib#	Name	Final Score	Place			
0	Theisen, Jacey Sheldon VNU Panthers	0 min, 12.69 sec	1st			
0	Brower, Keyanna Sheldon VNU Panthers	0 min, 13.57 sec	2nd			



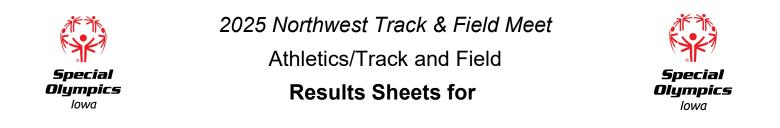
Divisic	Division: F_16-21_2					
Bib#	Name	Final Score	Place			
0	Alvarado, Emily Denison Wesco Ind	0 min, 12.06 sec	1st			
0	Weiler, Tessa Marcus MMCRU Royals	0 min, 15.72 sec	2nd			



Divisio	Division: F_16-21_3				
Bib#	Name	Final Score	Place		
0	Juarez, Ashley Sioux City MSS ICF	0 min, 18.35 sec	1st		
0	Van Kekerix, Shealyn Sheldon VNU Panthers	0 min, 20.97 sec	2nd		



Divisic	Division: F_22-29_1					
Bib#	Name	Final Score	Place			
0	Ernst, Allison Sheldon VNU Panthers	0 min, 10.40 sec	1st			
0	Brown, Alexis Sheldon VNU Panthers	0 min, 14.68 sec	2nd			



Divisio	Division: F_30-50_1				
Bib#	Name	Final Score	Place		
0	Webb, Jessica Sheldon VNU Panthers	0 min, 11.34 sec	1st		
0	Celus, Cody Sheldon VNU Panthers	0 min, 11.63 sec	2nd		
0	Shoop, Christie Sioux City MSS	0 min, 13.47 sec	3rd		





Divisio	n: F_30-50_2		
Bib#	Name	Final Score	Place
0	Arens, Nicole Sheldon VNU Panthers	0 min, 11.69 sec	1st



Athletics/Track and Field



Divisio	n: F_30-50_3		
Bib#	Name	Final Score	Place
0	Seivert, Susan Tidal Waves of O'Brien, Lyon & Osceola Co	0 min, 20.03 sec	1st



Athletics/Track and Field

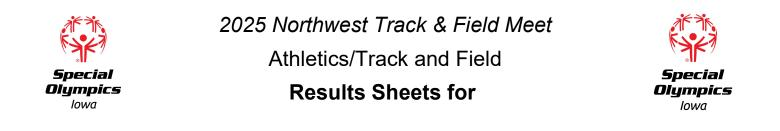


Divisio	n: F_30-50_4		
Bib#	Name	Final Score	Place
0	VanderVeen, Emily Tidal Waves of O'Brien, Lyon & Osceola Co	0 min, 26.25 sec	1st





Divisio	n: F_51_1		
Bib#	Name	Final Score	Place
0	Knowles, Billie Jo Sioux City MSS	0 min, 17.31 sec	1st



Division: M_8-11_1				
Bib#	Name	Final Score	Place	
0	Hobson, Keelan Sioux Center Comm School	0 min, 14.03 sec	1st	
0	Benson, Elijah Sioux Center Comm School	0 min, 19.18 sec	2nd	
0	Chamblee, Samuel	0 min, 23.38 sec	3rd	



Athletics/Track and Field




Divisio	n: M_8-11_3		
Bib#	Name	Final Score	Place
0	Harris, David Sioux Center Comm School	0 min, 19.56 sec	1st




Athletics/Track and Field



Divisio	n: M_8-11_4		
Bib#	Name	Final Score	Place
0	Roos, Nathanael Sioux Center Comm School	0 min, 52.38 sec	1st



Divisio	Division: M_12-15_1					
Bib#	Name	Final Score	Place			
0	Jaime, Jason Hawarden West Sioux	0 min, 10.41 sec	1st			
0	Harmon, Charlie Cherokee Schools	0 min, 11.50 sec	2nd			

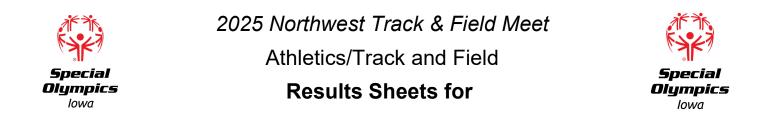


Division: M_12-15_2				
Bib#	Name	Final Score	Place	
0	Bloom, David Sioux City Knights	0 min, 14.47 sec	1st	
0	Hulstein, Dalton Orange City MOC-FV	0 min, 18.22 sec	2nd	





Divisio	n: M_16-21_1		
Bib#	Name	Final Score	Place
0	Safarian, Noah Denison Wesco Ind	0 min, 8.72 sec	1st




Divisic	on: M_16-21_2		
Bib#	Name	Final Score	Place
0	Zavala, Samuel Denison Wesco Ind	0 min, 9.63 sec	1st
0	Ipsen, Jagger Denison Wesco Ind	0 min, 13.75 sec	2nd
0	Redenius, Zach Sioux City MSS ICF	0 min, 13.85 sec	3rd
0	Johnson, Ethan Marcus MMCRU Royals	0 min, 17.03 sec	4th

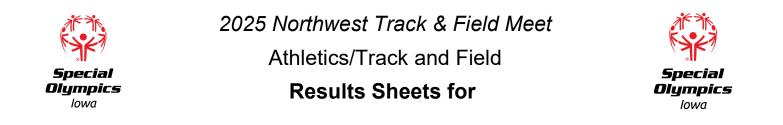




Divisio	n: M_22-29_1		
Bib#	Name	Final Score	Place
0	Kinney, Jaydon Denison Wesco Ind	0 min, 8.44 sec	1st



Divisio	on: M_22-29_2		
Bib#	Name	Final Score	Place
0	Huffman, Colby Sheldon VNU Panthers	0 min, 11.81 sec	1st
0	Praster, Garrett Sioux City MSS ICF	0 min, 15.28 sec	2nd
0	Kokenge, Skyler Sheldon VNU Panthers	0 min, 16.69 sec	3rd

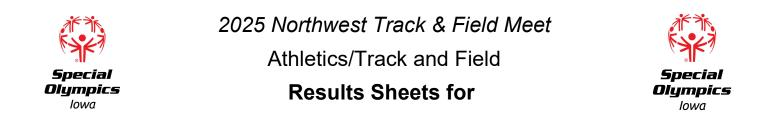


Divisic	Division: M_22-29_3					
Bib#	Name	Final Score	Place			
0	Cleveringa, Matthew Sheldon VNU Panthers	0 min, 13.25 sec	1st			
0	Dorale, Isiah Sioux City Parkview		Part			







Divisio	n: M_30-50_1		
Bib#	Name	Final Score	Place
0	Klimeck, Daniel Sioux City MSS	0 min, 14.59 sec	1st



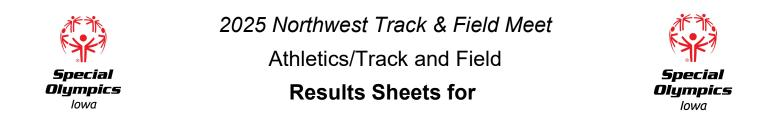
Divisio	Division: M_30-50_2					
Bib#	Name	Final Score	Place			
0	McCall, Karl Denison Wesco Ind	0 min, 8.28 sec	1st			
0	Klein, Travis Sheldon VNU Panthers	0 min, 9.68 sec	2nd			



Divisic	on: M_30-50_3		
Bib#	Name	Final Score	Place
0	Wheeler, Scott Sheldon VNU Panthers	0 min, 10.53 sec	1st
0	Magaril, Jordan Sheldon VNU Panthers	0 min, 11.58 sec	2nd
0	Groen, Justin Sheldon VNU Panthers	0 min, 12.03 sec	3rd



Division: M_30-50_4				
Bib#	Name	Final Score	Place	
0	Zevenbergen, Ryan Sioux City Parkview	0 min, 17.06 sec	1st	
0	Sims, Mark Sioux City Parkview	0 min, 18.28 sec	2nd	
0	Kaus, Scott Sioux City Parkview	0 min, 19.65 sec	3rd	



Divisio	Division: M_51_1				
Bib#	Name	Final Score	Place		
0	Aguirre, Corey Sioux City Parkview	0 min, 12.53 sec	1st		
0	Friedland, Bradford (Brad) Sheldon VNU Panthers	0 min, 16.75 sec	2nd		





Divisio	n: M_51_2		
Bib#	Name	Final Score	Place
0	Hair, Robin Sioux City MSS	0 min, 28.28 sec	1st



Athletics/Track and Field



Results Sheets for

AT 50M Walk With Me

Divisio	Division: M_22-29_1					
Bib#	Name	Final Score	Place			
0	Sprock, Brandon Tidal Waves of O'Brien, Lyon & Osceola Co	1 min, 0.29 sec	1st			
0	Parry, Benjamin Tidal Waves of O'Brien, Lyon & Osceola Co	1 min, 1.62 sec	2nd			



Athletics/Track and Field Results Sheets for



Results Sheets for AT 50M Walk

Divisio	n: F_22-29_1		
Bib#	Name	Final Score	Place
0	Boone, Spencer Sioux City MSS	0 min, 34.57 sec	1st



Athletics/Track and Field

Results Sheets for

AT 50M Walk



Divisio	n: F_30-50_1		
Bib#	Name	Final Score	Place
0	Lindberg, Jennifer Tidal Waves of O'Brien, Lyon & Osceola Co	0 min, 23.16 sec	1st



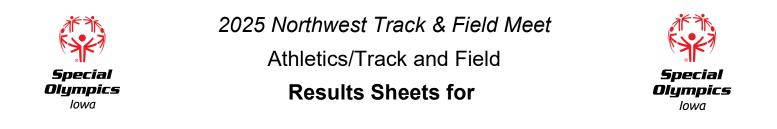


Divisio	n: F_30-50_2		
Bib#	Name	Final Score	Place
0	Wiegand, Michelle (Shelly) Sioux City Knights	0 min, 22.09 sec	1st





Divisio	n: F_30-50_3		
Bib#	Name	Final Score	Place
0	MacArthur, Kerry Sioux City MSS	0 min, 24.00 sec	1st



Divisio	Division: F_51_1				
Bib#	Name	Final Score	Place		
0	Wanninger, Lana Denison Wesco Ind	0 min, 25.37 sec	1st		
0	Wasmund, Barb Tidal Waves of O'Brien, Lyon & Osceola Co	0 min, 25.69 sec	2nd		



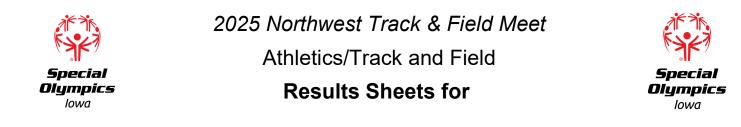


Divisio	n: M_16-21_1		
Bib#	Name	Final Score	Place
0	Glackin, Cody Sheldon VNU Panthers	0 min, 33.22 sec	1st






Divisio	n: M_22-29_1		
Bib#	Name	Final Score	Place
0	Benson, Blake Sheldon VNU Panthers	0 min, 23.34 sec	1st



Divisic	on: M_30-50_1		
Bib#	Name	Final Score	Place
0	Karlson, Jeffrey (Jeff) Sheldon VNU Panthers	0 min, 22.40 sec	1st
0	Wassenaar, Chad Sheldon VNU Panthers	0 min, 24.66 sec	2nd
0	Buurman, Austin Sheldon VNU Panthers	0 min, 38.53 sec	3rd
0	Martinson, Lewis Sioux City MSS ICF	0 min, 22.40 sec	Part



Divisio	Division: M_30-50_2				
Bib#	Name	Final Score	Place		
0	Hansen, Matthew (Matt) Sioux City MSS	0 min, 24.75 sec	1st		
0	Trent, Cody Anita Golden Eagles	0 min, 28.07 sec	2nd		





Divisic	on: M_51_1		
Bib#	Name	Final Score	Place
0	Lentz, James Sioux City MSS	0 min, 22.38 sec	1st
0	Reiser, Allan Denison Wesco Ind	0 min, 22.41 sec	2nd
0	Meendering, Burton (Burt) Sheldon VNU Panthers	0 min, 26.22 sec	3rd
0	Hoffman, Tom Sioux City Parkview	0 min, 30.13 sec	4th
0	Curphey, Richard Sioux City Parkview	0 min, 31.66 sec	5th





Divisio	n: M_51_2		
Bib#	Name	Final Score	Place
0	Delier, Jerry Sheldon VNU Panthers	0 min, 41.97 sec	1st



Athletics/Track and Field Results Sheets for



AT 800M Run

Divisio	n: F_16-21_1		
Bib#	Name	Final Score	Place
0	Robinson, Kendra Cherokee Schools	5 min, 3.65 sec	1st



Athletics/Track and Field

Results Sheets for

AT Mini Javelin 300gr



Division: F_12-15_1					
Bib#	Name	Final Score	Place		
0	Pencil, Amara Orange City MOC-FV	4m, 0.00cm	1st		



Athletics/Track and Field

Results Sheets for

AT Mini Javelin 300gr



Divisio	n: F_12-15_2		
Bib#	Name	Final Score	Place
0	Lopez, Odilia Orange City MOC-FV	11m, 6.00cm	1st





Divisio	n: F_22-29_1		
Bib#	Name	Final Score	Place
0	Seyler, Selena Siouxlanders	10m, 4.00cm	1st



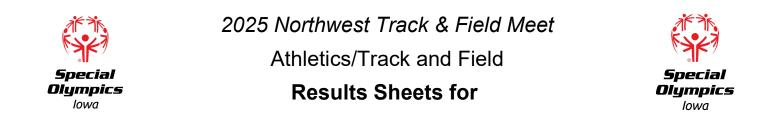


Divisio	n: F_22-29_2		
Bib#	Name	Final Score	Place
0	Ernst, Allison Sheldon VNU Panthers	11m, 5.00cm	1st





Divisio	n: F_30-50_1		
Bib#	Name	Final Score	Place
0	Webb, Jessica Sheldon VNU Panthers	7m, 75.00cm	1st



Divisio	Division: F_51_1					
Bib#	Name	Final Score	Place			
0	Grady, Sheila Siouxlanders	4m, 3.00cm	1st			
0	Wiersma, Monica Siouxlanders	4m, 2.00cm	2nd			



Athletics/Track and Field



Divisio	n: M_8-11_1		
Bib#	Name	Final Score	Place
0	Harris, David Sioux Center Comm School	3m, 88.00cm	1st





Divisio	n: M_12-15_1		
Bib#	Name	Final Score	Place
0	Hulstein, Dalton Orange City MOC-FV	3m, 33.00cm	1st





Divisio	n: M_12-15_2		
Bib#	Name	Final Score	Place
0	Bailey, Emmett Siouxlanders	9m, 74.00cm	1st





Divisio	n: M_12-15_3		
Bib#	Name	Final Score	Place
0	Jaime, Jason Hawarden West Sioux	14m, 13.00cm	1st



Athletics/Track and Field

Results Sheets for

AT Mini Javelin 400gr Men



Divisio			
Bib#	Name	Final Score	Place
0	Ipsen, Jagger Denison Wesco Ind	5m, 70.00cm	1st



Athletics/Track and Field

Results Sheets for

AT Mini Javelin 400gr Men



Divisio	n: M_16-21_2		
Bib#	Name	Final Score	Place
0	Millikan, Jacob (Jake) Sioux City Knights	9m, 65.00cm	1st



Deculto Chesta for

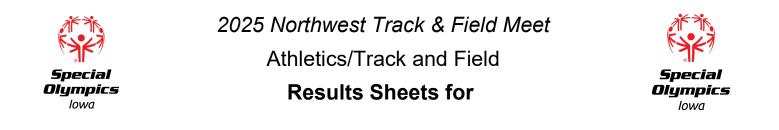


Divisio	n: M_16-21_3		
Bib#	Name	Final Score	Place
0	Jansma, Mason Siouxlanders	26m, 92.00cm	1st





Divisio	n: M_22-29_1		
Bib#	Name	Final Score	Place
0	Rose, Zachary Sioux City Knights	10m, 46.00cm	1st

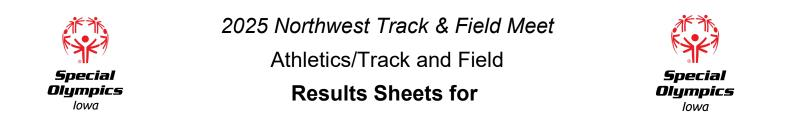


Divisio	on: M_22-29_2		
Bib#	Name	Final Score	Place
0	Alvarado, Kevin Denison Wesco Ind	10m, 5.00cm	1st
0	Sutton, Benjamin Sioux City Knights	9m, 45.00cm	2nd
0	Boyer, Jase Siouxlanders	6m, 90.00cm	3rd
0	Millikan, Benjamin Sioux City Knights		Part

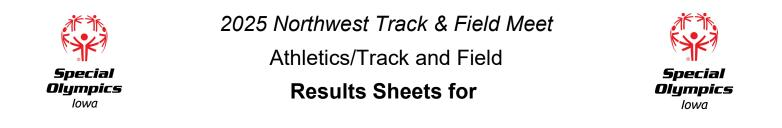




Divisio	n: M_22-29_3		
Bib#	Name	Final Score	Place
0	Huffman, Colby Sheldon VNU Panthers	11m, 87.00cm	1st



	Division: M_22-29_4				
Bib#	Name	Final Score	Place		
0	Brosnan, James Siouxlanders	17m, 30.00cm	1st		
0	Peterson, Ethan D. Sheldon VNU Panthers	16m, 0.00cm	2nd		
0	Lyman, James (JT) Timothy Siouxlanders	15m, 90.00cm	3rd		

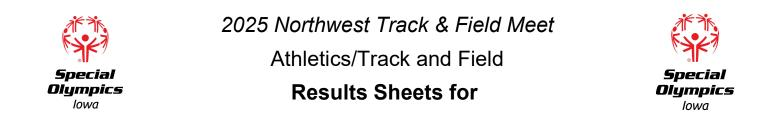


Divisic	Division: M_30-50_1					
Bib#	Name	Final Score	Place			
0	Lingle, Mike Denison Wesco Ind	8m, 90.00cm	1st			
0	Boeck, Ryan Denison Wesco Ind	6m, 80.00cm	2nd			





Divisio	n: M_30-50_2		
Bib#	Name	Final Score	Place
0	Byker, Lucas Siouxlanders	12m, 80.00cm	1st



Divisic	Division: M_51_1				
Bib#	Name	Final Score	Place		
0	Krumm, Keith Sheldon VNU Panthers	11m, 60.00cm	1st		
0	Swearingen, Daniel Denison Wesco Ind	8m, 70.00cm	2nd		



Athletics/Track and Field



Divisio	n: M_51_2		
Bib#	Name	Final Score	Place
0	List, John Sheldon VNU Panthers		Part



Athletics/Track and Field

Results Sheets for

AT Running Long Jump



Divisic	on: F_16-21_1		
Bib#	Name	Final Score	Place
0	Younie, Catie Cherokee Schools	2m, 39.00cm	1st




Athletics/Track and Field

Results Sheets for

AT Running Long Jump



Divisic	on: F_16-21_2		
Bib#	Name	Final Score	Place
0	Robinson, Kendra Cherokee Schools	2m, 81.00cm	1st



Divisio	Division: M_30-50_1				
Bib#	Name	Final Score	Place		
0	Privett, Cody Sioux City Knights	2m, 92.00cm	1st		
0	Wheeler, Scott Sheldon VNU Panthers	2m, 24.00cm	2nd		



Athletics/Track and Field

Results Sheets for

AT Shotput-Men



Divisio	n: M_12-15_1		
Bib#	Name	Final Score	Place
0	Strain, Eric Orange City MOC-FV	3m, 56.00cm	1st



Athletics/Track and Field

Results Sheets for

AT Shotput-Men




Divisio	n: M_12-15_2		
Bib#	Name	Final Score	Place
0	Harmon, Charlie Cherokee Schools	6m, 15.00cm	1st

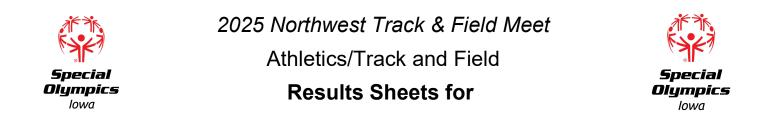




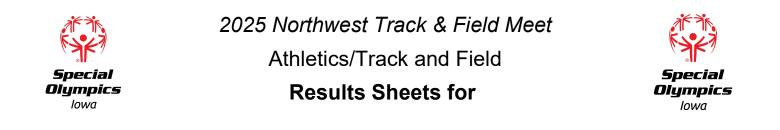
Divisio	n: M_16-21_1		
Bib#	Name	Final Score	Place
0	Safarian, Noah Denison Wesco Ind	6m, 15.00cm	1st




Division: M_16-21_2				
Bib#	Name	Final Score	Place	
0	Zavala, Samuel Denison Wesco Ind	7m, 23.00cm	1st	
0	Crawford, Jayden Siouxlanders	6m, 76.00cm	2nd	



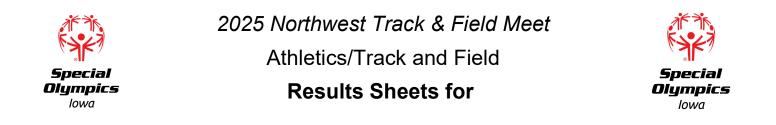
Divisio	Division: M_22-29_2					
Bib#	Name	Final Score	Place			
0	Leckband, Jonathan Tidal Waves of O'Brien, Lyon & Osceola Co	4m, 21.00cm	1st			
0	Cleveringa, Matthew Sheldon VNU Panthers	4m, 20.00cm	2nd			



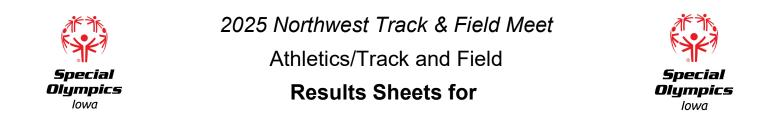
Divisic	Division: M_22-29_3				
Bib#	Name	Final Score	Place		
0	Kinney, Jaydon Denison Wesco Ind	11m, 20.00cm	1st		
0	Wilbur, Alex Tidal Waves of O'Brien, Lyon & Osceola Co	8m, 61.00cm	2nd		



Divisio	Division: M_22-29_4					
Bib#	Name	Final Score	Place			
0	Betsworth, Mitchell Sioux City Knights	6m, 39.00cm	1st			
0	Benson, Blake Sheldon VNU Panthers	6m, 5.00cm	2nd			



Divisic	Division: M_22-29_5					
Bib#	Name	Final Score	Place			
0	Alford, Tanner Tidal Waves of O'Brien, Lyon & Osceola Co	7m, 49.00cm	1st			
0	Janssen, Jesse Lee Jackson Siouxlanders	6m, 19.00cm	2nd			

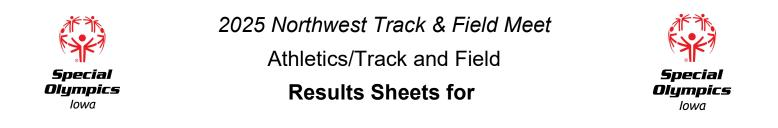


Division: M_30-50_1				
Bib#	Name	Final Score	Place	
0	Karlson, Jeffrey (Jeff) Sheldon VNU Panthers	4m, 92.00cm	1st	
0	Magaril, Jordan Sheldon VNU Panthers	4m, 84.00cm	2nd	





Divisio	n: M_30-50_2		
Bib#	Name	Final Score	Place
0	Burroughs, Scott Denison Wesco Ind	8m, 77.00cm	1st



Divisic	on: M_30-50_3		
Bib#	Name	Final Score	Place
0	Kramer, Matthew (Matt) Sheldon VNU Panthers	5m, 56.00cm	1st
0	Trent, Cody Anita Golden Eagles	4m, 70.00cm	2nd
0	Wassenaar, Chad Sheldon VNU Panthers	4m, 36.00cm	3rd





Divisio	n: M_51_1		
Bib#	Name	Final Score	Place
0	Lentz, James Sioux City MSS	5m, 3.00cm	1st



Athletics/Track and Field

Results Sheets for

AT Shotput-Women



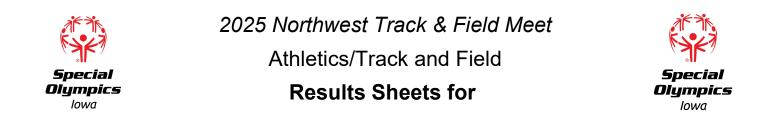
Divisio	Division: F_16-21_1					
Bib#	Name	Final Score	Place			
0	Brower, Keyanna Sheldon VNU Panthers	4m, 56.00cm	1st			
0	Dacken, Lydia Tidal Waves of O'Brien, Lyon & Osceola Co	3m, 10.00cm	2nd			




Athletics/Track and Field



Divisio	n: F_22-29_1		
Bib#	Name	Final Score	Place
0	Schott, Brooklyn Tidal Waves of O'Brien, Lyon & Osceola Co	6m, 23.00cm	1st



Division: F_22-29_2					
Bib#	Name	Final Score	Place		
0	Janssen, Stevie-Marie Siouxlanders	6m, 24.00cm	1st		
0	Brown, Alexis Sheldon VNU Panthers	4m, 55.00cm	2nd		
0	Lampe, Tiffany Siouxlanders	3m, 89.00cm	3rd		



Divisio	Division: F_30-50_1					
Bib#	Name	Final Score	Place			
0	Maples, Nicole Siouxlanders	3m, 96.00cm	1st			
0	Castro, Irma Elena Siouxlanders	3m, 68.00cm	2nd			





Divisio	n: F_30-50_2		
Bib#	Name	Final Score	Place
0	Boote, Linda Siouxlanders		1st



Athletics/Track and Field



Divisio			
Bib#	Name	Final Score	Place
0	Celus, Cody Sheldon VNU Panthers		1st



Athletics/Track and Field



Division: F_51_1				
Bib#	Name	Final Score	Place	
0	Wasmund, Barb		1st	
	Tidal Waves of O'Brien, Lyon & Osceola Co			



Athletics/Track and Field






Divisio	Division: F_8-11_1					
Bib#	Name	Final Score	Place			
0	Nibbelink, Jaycee Tidal Waves of O'Brien, Lyon & Osceola Co	6m, 98.00cm	1st			
0	Marquez, Fernanda Sioux Center Comm School	6m, 85.00cm	2nd			



Athletics/Track and Field



Divisio	n: F_12-15_1		
Bib#	Name	Final Score	Place
0	Vermeer, Rose Sioux Center Comm School	2m, 81.00cm	1st



Divisio	Division: F_12-15_2					
Bib#	Name	Final Score	Place			
0	Benson, Mercedes Sioux City MSS ICF	8m, 64.00cm	1st			
0	Mckenney, Ashley Hawarden West Sioux	5m, 55.00cm	2nd			






Divisio	n: F_12-15_3		
Bib#	Name	Final Score	Place
0	Bouza, Ruby Hawarden West Sioux	6m, 30.00cm	1st






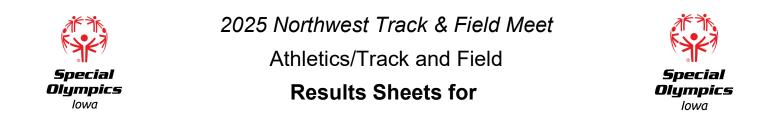
Divisio	n: F_16-21_1		
Bib#	Name	Final Score	Place
0	Juarez, Ashley Sioux City MSS ICF	5m, 48.00cm	1st



Divisic	on: F_16-21_3		
Bib#	Name	Final Score	Place
0	Theisen, Jacey Sheldon VNU Panthers	11m, 74.00cm	1st
0	Weiler, Tessa Marcus MMCRU Royals	7m, 36.00cm	2nd
0	Alvarado, Emily Denison Wesco Ind	6m, 77.00cm	3rd



Division: F_16-21_4				
Bib#	Name	Final Score	Place	
0	Lyman, Lizzie Denison Wesco Ind	13m, 86.00cm	1st	
0	Smith, Karma Tidal Waves of O'Brien, Lyon & Osceola Co	11m, 66.00cm	2nd	



Division: F_16-21_5					
Bib#	Name	Final Score	Place		
0	Plagge, Hannah Siouxlanders	21m, 88.00cm	1st		
0	Konz, Regan Marcus MMCRU Royals	21m, 76.00cm	2nd		



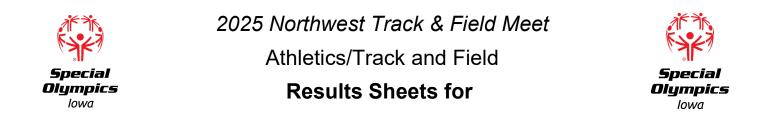


Divisio	n: F_22-29_1		
Bib#	Name	Final Score	Place
0	Henschen, Jayde Denison Wesco Ind	9m, 17.00cm	1st





Divisio	n: F_22-29_2		
Bib#	Name	Final Score	Place
0	Van Ravenswaay, Cameryn Sheldon VNU Panthers	7m, 90.00cm	1st



Divisio	n: F_22-29_3		
Bib#	Name	Final Score	Place
0	Meeves, Brooke Denison Wesco Ind	13m, 80.00cm	1st
0	Coate, Kaelynn Denison Wesco Ind	11m, 54.00cm	2nd
0	Hayungs, Emily Siouxlanders	9m, 39.00cm	3rd
0	Ahlers, Justina Sheldon VNU Panthers	1m, 82.00cm	4th



Athletics/Track and Field



Divisio	n: F_30-50_1		
Bib#	Name	Final Score	Place
0	VanderVeen, Emily Tidal Waves of O'Brien, Lyon & Osceola Co	6m, 40.00cm	1st



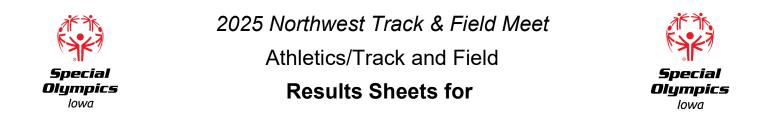


Division: F_30-50_2				
Bib#	Name	Final Score	Place	
0	Gabhart, Katie Siouxlanders	5m, 32.00cm	1st	





Divisio	n: F_30-50_3		
Bib#	Name	Final Score	Place
0	Wiegand, Michelle (Shelly) Sioux City Knights	4m, 54.00cm	1st



Divisio	on: F_30-50_4		
Bib#	Name	Final Score	Place
0	Block, Amanda Denison Wesco Ind	9m, 20.00cm	1st
0	Schwebach, Paula Siouxlanders	8m, 50.00cm	2nd
0	Bakke, Jenessa Sioux City Parkview	7m, 79.00cm	3rd
0	Herbst, Marisa Siouxlanders	6m, 0.00cm	4th

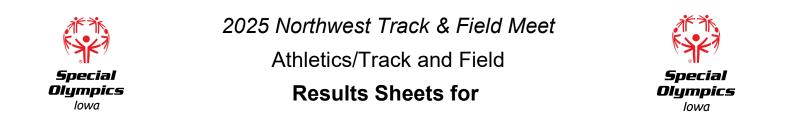


Athletics/Track and Field





Divisic	n: F_30-50_5		
Bib#	Name	Final Score	Place
0	Copple, Jessica Sioux City Knights	11m, 56.00cm	1st
0	Arens, Nicole Sheldon VNU Panthers	9m, 91.00cm	2nd
0	Lindberg, Jennifer Tidal Waves of O'Brien, Lyon & Osceola Co	9m, 33.00cm	3rd
0	Shoop, Christie Sioux City MSS	8m, 92.00cm	4th
0	Johanson, Heather Siouxlanders	6m, 43.00cm	5th



Division: F_30-50_6					
Bib#	Name	Final Score	Place		
0	Kranz, Kristen Sioux City MSS	13m, 37.00cm	1st		
0	Clark, Janice Sioux City Parkview	11m, 27.00cm	2nd		
0	Johnson, Naomi Siouxlanders	8m, 90.00cm	3rd		



Athletics/Track and Field

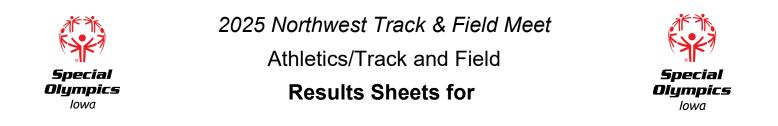


Division: F_30-50_7				
Bib#	Name	Final Score	Place	
0	Seivert, Susan Tidal Waves of O'Brien, Lyon & Osceola Co	9m, 97.00cm	1st	






Divisio	n: F_51_2		
Bib#	Name	Final Score	Place
0	Trobaugh, Kellie Sioux City Parkview	2m, 50.00cm	1st



Divisio	Division: F_51_3					
Bib#	Name	Final Score	Place			
0	Menard, Christine Tidal Waves of O'Brien, Lyon & Osceola Co	5m, 47.00cm	1st			
0	Wishman, Toni Denison Wesco Ind	4m, 91.00cm	2nd			

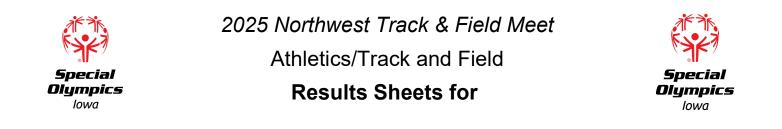


Division: F_51_4					
Bib#	Name	Final Score	Place		
0	Barnes, Teresa Lynn Denison Wesco Ind	5m, 64.00cm	1st		
0	Fineran, Diane Denison Wesco Ind	4m, 87.00cm	2nd		

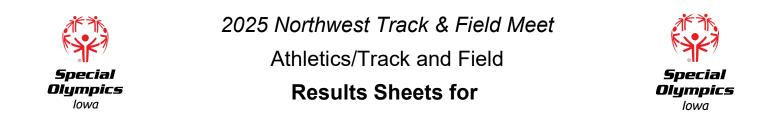




Divisio	n: F_51_5		
Bib#	Name	Final Score	Place
0	Wanninger, Lana Denison Wesco Ind	7m, 36.00cm	1st



Divisic	Division: F_51_6					
Bib#	Name	Final Score	Place			
0	Wishman, Teresa Denison Wesco Ind	5m, 67.00cm	1st			
0	Nobbe, Pamela (Pam) Sioux City MSS	4m, 83.00cm	2nd			



Division: F_51_7					
Bib#	Name	Final Score	Place		
0	Swoyer, Mary Sheldon VNU Panthers	10m, 50.00cm	1st		
0	Van Sloten, Susan Siouxlanders	8m, 25.00cm	2nd		



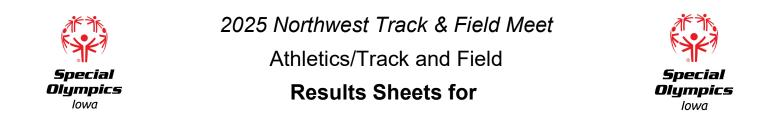


Divisio	n: F_51_8		
Bib#	Name	Final Score	Place
0	Knowles, Billie Jo Sioux City MSS	6m, 46.00cm	1st





Division: M_8-11_1					
Bib#	Name	Final Score	Place		
0	Chamblee, Samuel Sioux Center Comm School	3m, 30.00cm	1st		

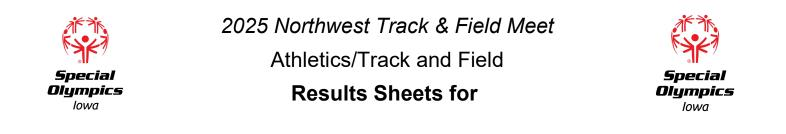


Divisio	Division: M_8-11_2					
Bib#	Name	Final Score	Place			
0	Hobson, Keelan Sioux Center Comm School	7m, 10.00cm	1st			
0	Benson, Elijah Sioux Center Comm School	6m, 50.00cm	2nd			

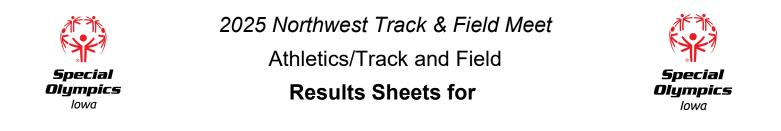




Division: M_8-11_3					
Bib#	Name	Final Score	Place		
0	Rose, Leighland Sioux City Knights	3m, 30.00cm	1st		



Divisic	on: M_12-15_1		
Bib#	Name	Final Score	Place
0	Ankenman, Kaysen Marcus MMCRU Royals	17m, 80.00cm	1st
0	Bloom, David Sioux City Knights	15m, 60.00cm	2nd
0	Dillion, Brenton Siouxlanders	9m, 55.00cm	3rd




Divisio	Division: M_12-15_2					
Bib#	Name	Final Score	Place			
0	Morse, Grady Marcus MMCRU Royals	20m, 35.00cm	1st			
0	Nibbelink, Aiden Tidal Waves of O'Brien, Lyon & Osceola Co	15m, 47.00cm	2nd			



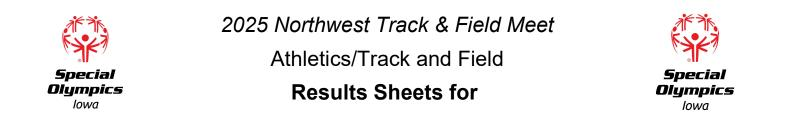
Athletics/Track and Field




Divisio	n: M_16-21_1		
Bib#	Name	Final Score	Place
0	Arends, Talon Tidal Waves of O'Brien, Lyon & Osceola Co	2m, 85.00cm	1st



Division: M_16-21_2				
Bib#	Name	Final Score	Place	
0	Russell, Anthony (AJ) Marcus MMCRU Royals	6m, 90.00cm	1st	
0	Johnson, Ethan Marcus MMCRU Royals	5m, 76.00cm	2nd	



Division: M_16-21_3				
Bib#	Name	Final Score	Place	
0	Glackin, Cody Sheldon VNU Panthers	16m, 84.00cm	1st	
0	Redenius, Zach Sioux City MSS ICF	11m, 50.00cm	2nd	

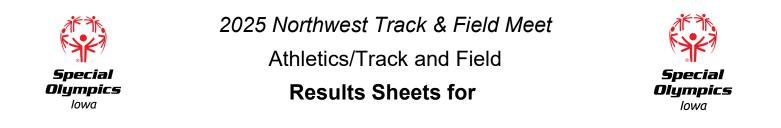


Division: M_16-21_4				
Bib#	Name	Final Score	Place	
0	Woodall, Jaxon Sheldon VNU Panthers	16m, 38.00cm	1st	
0	Leacox, Davyd Siouxlanders	14m, 96.00cm	2nd	





Divisio	n: M_16-21_5		
Bib#	Name	Final Score	Place
0	Heck, Colin Siouxlanders	18m, 84.00cm	1st




Division: M_22-29_1				
Bib#	Name	Final Score	Place	
0	Hutton, Joe Sioux City Knights	8m, 92.00cm	1st	
0	Kokenge, Skyler Sheldon VNU Panthers	7m, 11.00cm	2nd	



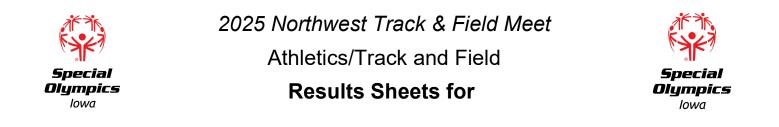
Deculto Sheete for



Divisio	n: M_22-29_2		
Bib#	Name	Final Score	Place
0	Praster, Garrett Sioux City MSS ICF	7m, 85.00cm	1st



Division: M_22-29_3				
Bib#	Name	Final Score	Place	
0	Quezada-Smith, Anoli Sioux City Knights	17m, 76.00cm	1st	
0	Jovel, Joshua Denison Wesco Ind	13m, 84.00cm	2nd	
0	Blunk, Jacob Denison Wesco Ind	11m, 44.00cm	3rd	
0	Dorale, Isiah Sioux City Parkview	5m, 54.00cm	4th	



Divisic	Division: M_22-29_4					
Bib#	Name	Final Score	Place			
0	Provost, Avery Tidal Waves of O'Brien, Lyon & Osceola Co	22m, 92.00cm	1st			
0	Barcus, Shawn Sioux City Parkview	9m, 77.00cm	2nd			





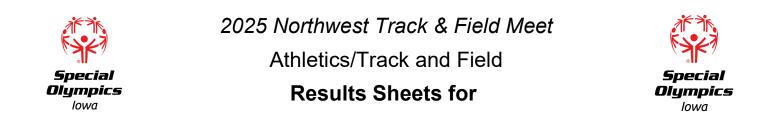
Divisio	n: M_22-29_5		
Bib#	Name	Final Score	Place
0	Dunham, Jordon Siouxlanders	24m, 38.00cm	1st




Athletics/Track and Field



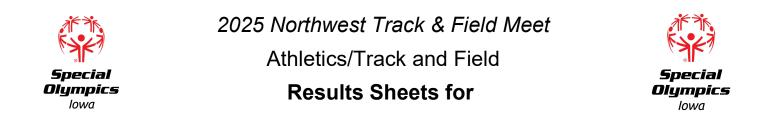
Division: M_30-50_1				
Bib#	Name	Final Score	Place	
0	Vanderburgh, Philip Tidal Waves of O'Brien, Lyon & Osceola Co	1m, 70.00cm	1st	




Divisic	on: M_30-50_2		
Bib#	Name	Final Score	Place
0	Martinson, Lewis Sioux City MSS ICF	9m, 67.00cm	1st
0	Dreeszen, Robin Sioux City Knights	6m, 80.00cm	2nd
0	Burgess, Nicholas (Nick) Sioux City Parkview	4m, 55.00cm	3rd



Divisio	on: M_30-50_3		
Bib#	Name	Final Score	Place
0	Stoll, Matt Sheldon VNU Panthers	7m, 52.00cm	1st
0	Kunze, Matt Sioux City Parkview	6m, 33.00cm	2nd
0	Buurman, Austin	5m, 45.00cm	3rd



Divisio	on: M_30-50_4		
Bib#	Name	Final Score	Place
0	Groen, Justin Sheldon VNU Panthers	12m, 27.00cm	1st
0	Zevenbergen, Ryan Sioux City Parkview	11m, 50.00cm	2nd
0	Kaus, Scott Sioux City Parkview	11m, 50.00cm	2nd
0	Sims, Mark Sioux City Parkview	9m, 44.00cm	4th



Divisio	Division: M_30-50_5				
Bib#	Name	Final Score	Place		
0	Hansen, Matthew (Matt) Sioux City MSS	15m, 70.00cm	1st		
0	Juelfs, Michael Sioux City Parkview	10m, 80.00cm	2nd		






Divisio	n: M_30-50_6		
Bib#	Name	Final Score	Place
0	Grulke, Brian Sioux City Parkview	18m, 35.00cm	1st





Divisio	n: M_51_1		
Bib#	Name	Final Score	Place
0	Krediet, Lowell (John) Sioux City Parkview	1m, 82.00cm	1st

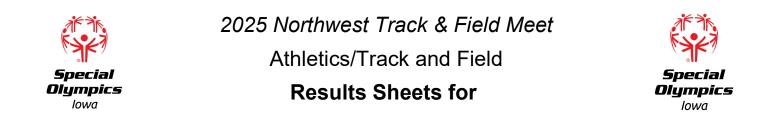


Division: M_51_2				
Bib#	Name	Final Score	Place	
0	Curphey, Richard Sioux City Parkview	5m, 88.00cm	1st	
0	Steffen, William Denison Wesco Ind	5m, 34.00cm	2nd	

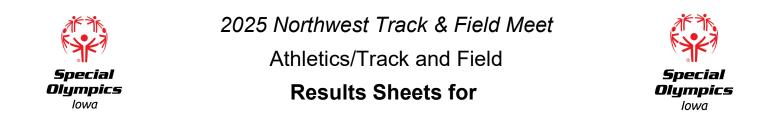




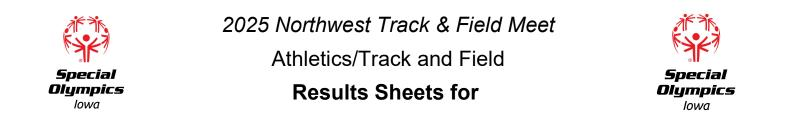
Divisio	n: M_51_3		
Bib#	Name	Final Score	Place
0	Tedrow, Robert "Bob" Sioux City Parkview	5m, 94.00cm	1st



Divisio	on: M_51_4		
Bib#	Name	Final Score	Place
0	Delier, Jerry Sheldon VNU Panthers	9m, 44.00cm	1st
0	Meendering, Burton (Burt) Sheldon VNU Panthers	8m, 55.00cm	2nd
0	Hair, Robin	6m, 77.00cm	3rd



Divisio	Division: M_51_5				
Bib#	Name	Final Score	Place		
0	Reiser, Allan Denison Wesco Ind	14m, 28.00cm	1st		
0	Friedland, Bradford (Brad) Sheldon VNU Panthers	10m, 80.00cm	2nd		



Divisio	Division: M_51_6				
Bib#	Name	Final Score	Place		
0	Hoffman, Tom Sioux City Parkview	12m, 90.00cm	1st		
0	Aguirre, Corey Sioux City Parkview	11m, 74.00cm	2nd		



Athletics/Track and Field

Results Sheets for

AT Standing Long Jump



Divisic	n: F_12-15_1		
Bib#	Name	Final Score	Place
0	Van Wyk, Jia Orange City MOC-FV	0m, 68.00cm	1st



Athletics/Track and Field

Results Sheets for

AT Standing Long Jump



Divisio	n: F_22-29_1		
Bib#	Name	Final Score	Place
0	Cvrk, Abigail Sioux City Knights	1m, 34.00cm	1st



Athletics/Track and Field



Divisio	n: F_22-29_2		
Bib#	Name	Final Score	Place
0	Runge, Victoria (Tori) Tidal Waves of O'Brien, Lyon & Osceola Co	1m, 7.00cm	1st



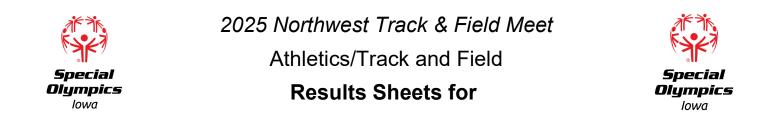


Divisio	n: M_8-11_1		
Bib#	Name	Final Score	Place
0	Cates, Lee Cherokee Schools	1m, 38.00cm	1st






Divisio	n: M_22-29_1		
Bib#	Name	Final Score	Place
0	Peterson, Jeremiah Sioux City Knights	1m, 43.00cm	1st



Divisio	Division: M_30-50_1					
Bib#	Name	Final Score	Place			
0	DeBoer, Dan Sheldon VNU Panthers	1m, 72.00cm	1st			
0	Klein, Travis Sheldon VNU Panthers	1m, 62.00cm	2nd			



Divisio	Division: M_30-50_2					
Bib#	Name	Final Score	Place			
0	Kramer, Matthew (Matt) Sheldon VNU Panthers	1m, 21.00cm	1st			
0	Grulke, Brian Sioux City Parkview	1m, 10.00cm	2nd			





Divisio	n: M_51_1		
Bib#	Name	Final Score	Place
0	Krumm, Keith Sheldon VNU Panthers	0m, 62.00cm	1st



Athletics/Track and Field

Results Sheets for

AT Tennis Ball Throw



Divisio	n: F_12-15_1		
Bib#	Name	Final Score	Place
0	Schreier, Makinley Sioux Center Comm School	4m, 0.00cm	1st



Athletics/Track and Field

Results Sheets for

AT Tennis Ball Throw



Divisio	n: F_16-21_1		
Bib#	Name	Final Score	Place
0	Van Kekerix, Shealyn Sheldon VNU Panthers	3m, 77.00cm	1st





Divisio	n: F_30-50_2		
Bib#	Name	Final Score	Place
0	Madson, Renae Sioux City MSS ICF	1m, 72.00cm	1st



Athletics/Track and Field



Divisio	n: F_30-50_3		
Bib#	Name	Final Score	Place
0	Lambertus, Cassie Sioux City MSS ICF	7m, 29.00cm	1st





Divisio	n: M_8-11_1		
Bib#	Name	Final Score	Place
0	Roos, Nathanael Sioux Center Comm School	4m, 72.00cm	1st





Divisio	n: M_8-11_2		
Bib#	Name	Final Score	Place
0	Spaan, Gabriel Orange City MOC-FV	4m, 0.00cm	1st



Athletics/Track and Field



Divisio	n: M_8-11_3		
Bib#	Name	Final Score	Place
0	Spaan, Jonathon Orange City MOC-FV	4m, 46.00cm	1st





Divisio	n: M_16-21_1		
Bib#	Name	Final Score	Place
0	Black, Ethan Sioux City MSS ICF	1m, 95.00cm	1st



Athletics/Track and Field



Divisio	n: M_22-29_1		
Bib#	Name	Final Score	Place
0	Sprock, Brandon Tidal Waves of O'Brien, Lyon & Osceola Co	0m, 90.00cm	1st



Athletics/Track and Field



Divisio	n: M_22-29_2		
Bib#	Name	Final Score	Place
0	Parry, Benjamin Tidal Waves of O'Brien, Lyon & Osceola Co	1m, 20.00cm	1st



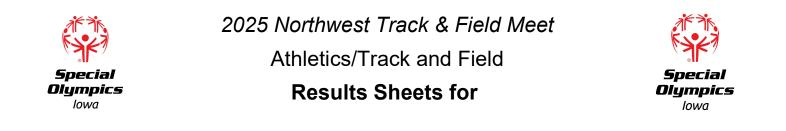


Divisio	n: M_30-50_1		
Bib#	Name	Final Score	Place
0	Block, Gabe Sioux City MSS ICF	1m, 20.00cm	1st





Divisio	n: M_30-50_2		
Bib#	Name	Final Score	Place
0	Rieks, Justin Sheldon VNU Panthers	2m, 98.00cm	1st



Divisic	n: M_30-50_3		
Bib#	Name	Final Score	Place
0	Radtke, Matthew Sioux City MSS ICF	5m, 69.00cm	1st
0	Menning, Michael Sheldon VNU Panthers	4m, 60.00cm	2nd
0	Fergen, Justin Sioux City MSS ICF	4m, 16.00cm	3rd



Athletics/Track and Field



Divisio	n: M_51_1		
Bib#	Name	Final Score	Place
0	Rebers, Michael (Mike) Tidal Waves of O'Brien, Lyon & Osceola Co	5m, 95.00cm	1st





Divisio	n: M_51_2		
Bib#	Name	Final Score	Place
0	Shope Jr, Thomas (Tom) Sioux City MSS ICF	7m, 32.00cm	1st



Athletics/Track and Field



Results Sheets for

ATWC 25M Manual Race

Divisio	n: F_12-15_1		
Bib#	Name	Final Score	Place
0	Schreier, Makinley Sioux Center Comm School	1 min, 9.44 sec	1st




Athletics/Track and Field



Results Sheets for

ATWC 25M Manual Race

Divisio	on: F_51_1		
Bib#	Name	Final Score	Place
0	Trobaugh, Kellie Sioux City Parkview	1 min, 22.15 sec	1st



Divisio	on: M_30-50_1		
Bib#	Name	Final Score	Place
0	Rieks, Justin Sheldon VNU Panthers	0 min, 43.47 sec	1st
0	Menning, Michael Sheldon VNU Panthers	1 min, 22.72 sec	2nd
0	Block, Gabe Sioux City MSS ICF	0 min, 13.57 sec	1st



Athletics/Track and Field

Results Sheets for

AT 4x100 Race Walk Relay



Division: F1		
Name	Final Score	Place
Denison Wesco #2	3 min, 22.72 sec	1st



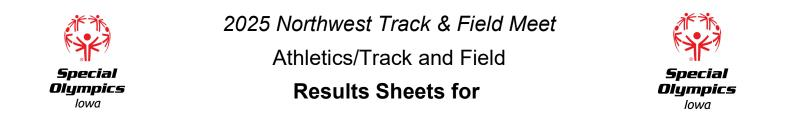
Athletics/Track and Field

Results Sheets for

AT 4x100 Race Walk Relay



Division: M1		
Name	Final Score	Place
Denison Wesco #3	3 min, 30.94 sec	1st



Division: M2		
Name	Final Score	Place
Tidal Waves 1	3 min, 44.06 sec	1st



Athletics/Track and Field

Results Sheets for

AT 4x100 Walk Relay Unf



Division: M_22_1		
Name	Final Score	Place
Tidal Waves 2	3 min, 44.06 sec	1st



Athletics/Track and Field

Results Sheets for

AT 4x100 Walk Relay Unf



Division: M_22_2		
Name	Final Score	Place
Tidal Waves 1	4 min, 54.50 sec	1st



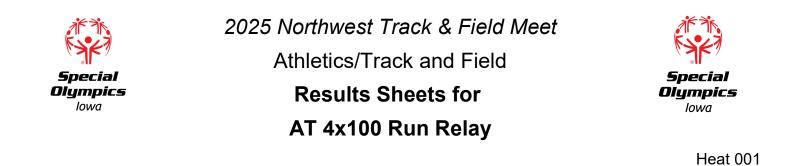
Athletics/Track and Field

Results Sheets for

AT 4x100 Run Relay



Division: M_16-21_1		
Name	Final Score	Place
MMCRU Royals	1 min, 41.88 sec	1st



Division:M_22_1NameFinal ScoreVNU - Panthers Sheldon1 min, 16.75 sec1 st



2025 Northwest Track & Field Meet Athletics/Track and Field

Results Sheets for



Division: M_22_2		
Name	Final Score	Place
Sioux City Knights	1 min, 17.87 sec	1st



2025 Northwest Track & Field Meet Athletics/Track and Field

Results Sheets for



Heat 001

Division:M_22_3
NameFinal ScorePlaceDenison Wesco #11 min, 3.15 sec1st



Athletics/Track and Field Results Sheets for





Division: F_22_1		
Name	Final Score	Place
Tidal Waves 5	1 min, 33.22 sec	1st



Athletics/Track and Field

Results Sheets for

AT 4x100 Run Relay Unf



Division: M_16-21_1		
Name	Final Score	Place
Tidal Waves 3	1 min, 14.75 sec	1st



2025 Northwest Track & Field Meet Athletics/Track and Field

Results Sheets for



 Heat 001

 Division:
 M_22_1

 Name
 Final Score
 Place

 Tidal Waves 4
 1 min, 19.66 sec
 1st

 Tidal Waves 6
 1 min, 30.44 sec
 2nd