

Athletics/Track and Field

Results Sheets for

AT 50M Dash



Divisio	n: 01		
Bib#	Name	Final Score	Place
6262	Knapp, Katie Kay Manchester West Delaware Hawks	0 min, 19.75 sec	1st



Athletics/Track and Field

Results Sheets for

AT 50M Dash



Divisio	n: 02		
Bib#	Name	Final Score	Place
6238	Lollar, Zoey Decorah Schools	0 min, 16.75 sec	1st



Athletics/Track and Field



Divisio	n: 03		
Bib#	Name	Final Score	Place
6290	Bergeron, Deceanna St Ansgar Schools	0 min, 11.56 sec	1st





Divisio	n: 04		
Bib#	Name	Final Score	Place
6292	Chiasson, Olivia Jean St Ansgar Schools	0 min, 13.03 sec	1st





Divisio	n: 05		
Bib#	Name	Final Score	Place
6297	Curtis, Raelyn Starmont CSD	0 min, 14.25 sec	1st





Divisio	n: 06		
Bib#	Name	Final Score	Place
6190	Hagarty, Sylvia Josephine Bremer Co Dreamrollers	0 min, 21.03 sec	1st





Divisio	n: 07		
Bib#	Name	Final Score	Place
6219	Posekany, Hannah Cedar Falls Schools	0 min, 12.82 sec	1st



Athletics/Track and Field



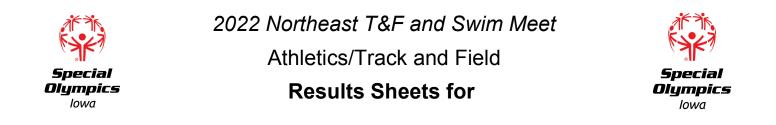
Divisio	n: 08		
Bib#	Name	Final Score	Place
6263	Moreno, Mia Manchester West Delaware Hawks	0 min, 15.60 sec	1st



Athletics/Track and Field



Divisior	ו: 09		
Bib#	Name	Final Score	Place
6244	Wilkerson, Francesca Decorah Schools	0 min, 14.60 sec	



Divisio	n: 10		
Bib#	Name	Final Score	Place
6300	Bauler, Amanda Waterloo Goodwill	0 min, 9.56 sec	1st
6284	Ingels, Kameryn Oelwein Huskies	0 min, 9.56 sec	1st
6189	Denner, Haley Bremer Co Dreamrollers	0 min, 9.81 sec	3rd





Divisior	n: 11		
Bib#	Name	Final Score	Place
6191	Hart, McKenna Bremer Co Dreamrollers	0 min, 12.97 sec	



Athletics/Track and Field



Divisior	า: 12		
Bib#	Name	Final Score	Place
6274	Behrends, Charlene Oelwein Huskies	0 min, 10.13 sec	





Divisio	Division: 13				
Bib#	Name	Final Score	Place		
6270	Luttring, Odin Harley Nora Springs Central Springs CSD	0 min, 9.28 sec	1st		





Divisio	n: 14		
Bib#	Name	Final Score	Place
6266	Buchite, Rory Nora Springs Central Springs CSD	0 min, 11.16 sec	1st
6267	Espinosa, Elih Nora Springs Central Springs CSD	0 min, 11.22 sec	2nd
6265	Brown, Parker Nora Springs Central Springs CSD	0 min, 11.72 sec	3rd
6273	Zobeck, Reggie Nora Springs Central Springs CSD	0 min, 25.00 sec	4th





Divisio	Division: 15				
Bib#	Name	Final Score	Place		
6269	Lackland, William Torean Nora Springs Central Springs CSD	0 min, 12.50 sec	1st		



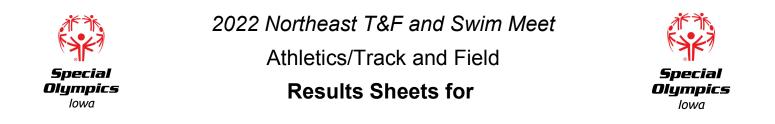


Divisio	n: 16		
Bib#	Name	Final Score	Place
6296	Thormes, Carter St Ansgar Schools	0 min, 7.75 sec	1st

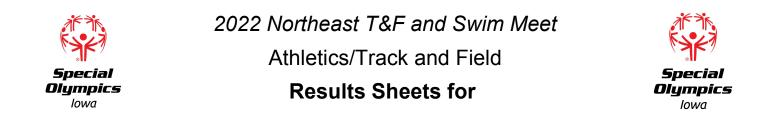




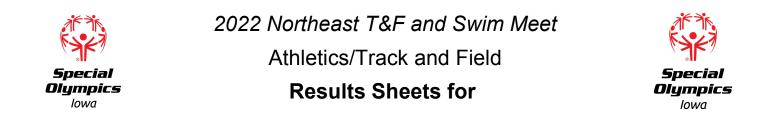
Divisio	n: 17		
Bib#	Name	Final Score	Place
6291	Chiassen, David St Ansgar Schools	0 min, 12.00 sec	1st



Divisio	n: 18		
Bib#	Name	Final Score	Place
6271	Thompson, George Nora Springs Central Springs CSD	0 min, 9.84 sec	1st
6283	Ingels, Cullen Oelwein Huskies	0 min, 10.06 sec	2nd
6201	Adelmund, Jayson Cedar Falls Schools	0 min, 13.31 sec	3rd



Division: 19				
Bib#	Name	Final Score	Place	
6209	Jensen, Dayton Daniel Cedar Falls Schools	0 min, 14.91 sec	1st	
6293	James, Jase St Ansgar Schools	0 min, 15.05 sec	2nd	

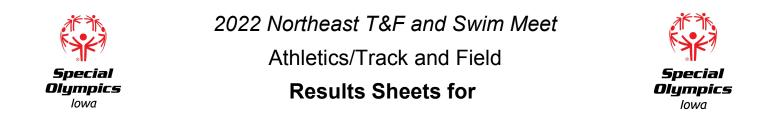


Divisio	Division: 20				
Bib#	Name	Final Score	Place		
6264	Slaymaker, Noah Manchester West Delaware Hawks	0 min, 12.50 sec	1st		
6234	Hrdlicka, Donnie Decorah Schools	0 min, 14.08 sec	2nd		

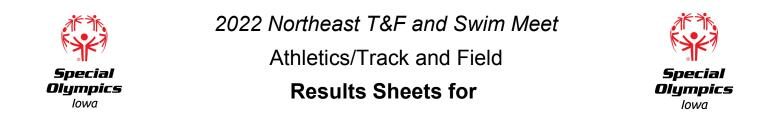




Divisio	n: 21		
Bib#	Name	Final Score	Place
6237	Lippe, John Decorah Schools	0 min, 14.22 sec	1st



Division: 22				
Bib#	Name	Final Score	Place	
6295	Kruse, Jesse James St Ansgar Schools	0 min, 7.91 sec	1st	
6279	Carreon, Immanuel Oelwein Huskies	0 min, 8.72 sec	2nd	

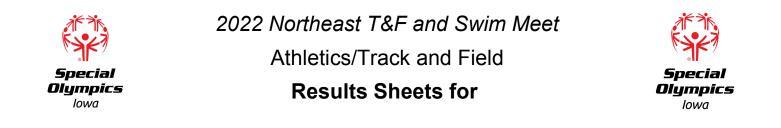


Division: 23				
Bib#	Name	Final Score	Place	
6199	Wiebbecke, Henry Bremer Co Dreamrollers	0 min, 8.75 sec	1st	
6294	Kruse, Jaret St Ansgar Schools	0 min, 9.55 sec	2nd	





Divisio	n: 25		
Bib#	Name	Final Score	Place
6298	Klink, Jared Starmont CSD	0 min, 14.87 sec	1st



Divisic	Division: 26					
Bib#	Name	Final Score	Place			
6289	Nobbs, Ean Rudd Rockford Marble Rock Sch	0 min, 11.59 sec	1st			
6288	Arends, Robert (RJ) Rudd Rockford Marble Rock Sch	0 min, 22.88 sec	2nd			



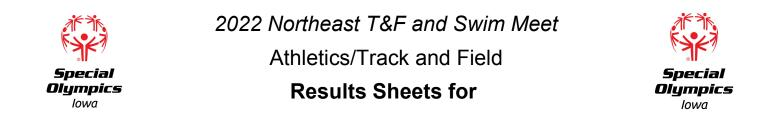


Divisio	n: 27		
Bib#	Name	Final Score	Place
6243	Schaller, Andrew Decorah Schools	0 min, 15.29 sec	1st






Divisio	Division: 28				
Bib#	Name	Final Score	Place		
6285	Klingman, Benjamin (Ben) Oelwein Huskies	0 min, 8.53 sec	1st		



Divisio	Division: 29				
Bib#	Name	Final Score	Place		
6257	Ruiz, Dillon Hudson Ruiz	0 min, 10.12 sec	1st		
6188	Biermann, Mike Bremer Co Dreamrollers	0 min, 10.25 sec	2nd		
6277	Canfield, Seth Oelwein Huskies	0 min, 11.85 sec	3rd		



Divisio	Division: 30					
Bib#	Name	Final Score	Place			
6192	Lahr, Andrew (Andy) Bremer Co Dreamrollers	0 min, 13.78 sec	1st			
6200	Wiebbecke, Robert Bremer Co Dreamrollers	0 min, 14.60 sec	2nd			





Divisio	Division: 31				
Bib#	Name	Final Score	Place		
6282	Heinze, Zachary (Zach) Oelwein Huskies	0 min, 9.38 sec	1st		





Divisio	n: 32		
Bib#	Name	Final Score	Place
6194	Olson, Chad Bremer Co Dreamrollers	0 min, 13.38 sec	1st



Athletics/Track and Field

Results Sheets for

AT 100M Dash



Divisio	Division: 01				
Bib#	Name	Final Score	Place		
6196	Pugh, Kemree Bremer Co Dreamrollers	0 min, 21.50 sec	1st		
6210	Jensen, Maya Helen Cedar Falls Schools	0 min, 23.90 sec	2nd		



Athletics/Track and Field




Divisio	n: 02		
Bib#	Name	Final Score	Place
6246	Brown, Becca Fayette Co Team Shooting Stars	0 min, 19.30 sec	1st

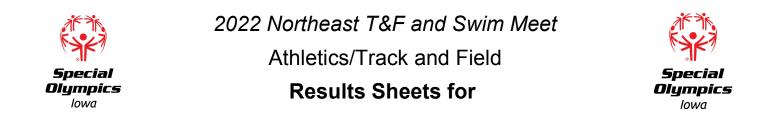





Divisio	n: 03		
Bib#	Name	Final Score	Place
6235	Kalvelage, Allison Decorah Schools	0 min, 21.70 sec	1st



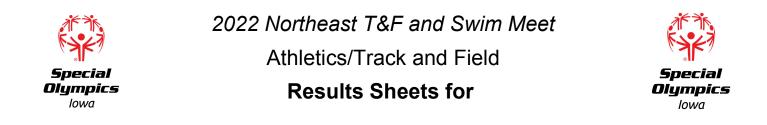
Divisic	Division: 04					
Bib#	Name	Final Score	Place			
6300	Bauler, Amanda Waterloo Goodwill	0 min, 20.42 sec	1st			
6189	Denner, Haley Bremer Co Dreamrollers	0 min, 21.60 sec	2nd			



Divisic	Division: 05					
Bib#	Name	Final Score	Place			
6329	Reiss, Cheyenne Waterloo Goodwill	0 min, 28.40 sec	1st			
6299	Ackerman, McKenzie Waterloo Goodwill	0 min, 28.60 sec	2nd			



Divisio	Division: 07				
Bib#	Name	Final Score	Place		
6306	Dusold, Korin Waterloo Goodwill	0 min, 22.75 sec	1st		
6312	Hessefort, Alicia Waterloo Goodwill	0 min, 23.78 sec	2nd		
6328	Powell, Amy Waterloo Goodwill	0 min, 27.47 sec	3rd		



Division: 08				
Bib#	Name	Final Score	Place	
6250	Kiel, Candace (Candy) Fayette Co Team Shooting Stars	0 min, 19.93 sec	1st	
6310	Henriksen, Morgan Waterloo Goodwill	0 min, 28.66 sec	2nd	
6325	Paton, Kylie Waterloo Goodwill	0 min, 29.29 sec	3rd	





Divisio	n: 09		
Bib#	Name	Final Score	Place
6334	Slaughter, Elizabeth Waterloo Goodwill	0 min, 54.31 sec	1st





Divisio	n: 10		
Bib#	Name	Final Score	Place
6303	Bingaman, Judy Waterloo Goodwill	1 min, 6.00 sec	1st





Divisio	n: 11		
Bib#	Name	Final Score	Place
6213	Leacox, Davyd Cedar Falls Schools	0 min, 31.94 sec	1st



Athletics/Track and Field




Divisio	Division: 12				
Bib#	Name	Final Score	Place		
6260	Drapeaux, Jonathan Manchester West Delaware Hawks	0 min, 20.91 sec	1st		



Athletics/Track and Field



Divisio	Division: 13				
Bib#	Name	Final Score	Place		
6258	Bemer, Logan Manchester West Delaware Hawks	0 min, 20.65 sec	1st		

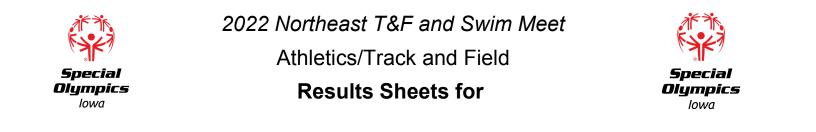


Divisio	Division: 14				
Bib#	Name	Final Score	Place		
6239	Lopez-Garica, Juan Decorah Schools	0 min, 20.78 sec	1st		
6231	Bean, Daniel Decorah Schools	0 min, 22.19 sec	2nd		
6308	Griffin, Jaymason Waterloo Goodwill	0 min, 32.91 sec	3rd		





Divisio	n: 16		
Bib#	Name	Final Score	Place
6280	Carver, Victor (Vic) Oelwein Huskies	0 min, 16.00 sec	1st



Divisic	Division: 17				
Bib#	Name	Final Score	Place		
6342	Young, Mark (Thomas) Waterloo West HS				
6343	Schlawin, Carter West Union North Fayette Valley	0 min, 20.22 sec	1st		






Divisio	n: 18		
Bib#	Name	Final Score	Place
6232	Bean, Timothy Decorah Schools	0 min, 15.31 sec	1st



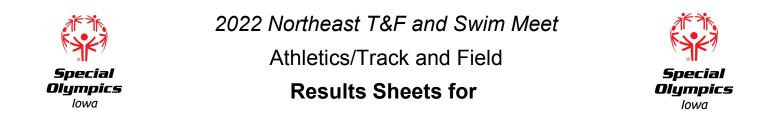
Athletics/Track and Field



Divisio	n: 19		
Bib#	Name	Final Score	Place
6261	Horn, Jason Manchester West Delaware Hawks	0 min, 25.28 sec	1st



Division: 20				
Bib#	Name	Final Score	Place	
6278	Carreon, Christopher Oelwein Huskies	0 min, 16.31 sec	1st	
6287	Trevino, Mark Oelwein Huskies	0 min, 17.97 sec	2nd	



Division: 21				
Bib#	Name	Final Score	Place	
6340	Zika, Travis Waterloo Goodwill	0 min, 17.78 sec	1st	
6324	Novey, Lukas Waterloo Goodwill	0 min, 22.28 sec	2nd	






Divisic	n: 22		
Bib#	Name	Final Score	Place
6301	Berger, Michael Waterloo Goodwill	0 min, 19.50 sec	1st
6309	Heise, Allen Waterloo Goodwill	0 min, 19.72 sec	2nd
6188	Biermann, Mike Bremer Co Dreamrollers	0 min, 22.28 sec	3rd
6318	Lawton, Matthew Waterloo Goodwill	0 min, 27.94 sec	4th





Divisio	Division: 24				
Bib#	Name	Final Score	Place		
6311	Hess, Daniel (Danny) Waterloo Goodwill	0 min, 17.22 sec	1st		



Division: 25				
Bib#	Name	Final Score	Place	
6338	Wyant, Travis Waterloo Goodwill	0 min, 23.07 sec	1st	
6331	Sankey, James Waterloo Goodwill	0 min, 23.91 sec	2nd	





Divisio	n: 26		
Bib#	Name	Final Score	Place
6330	Salisbury, Jeffrey (Jeff) Waterloo Goodwill	0 min, 24.78 sec	1st
6313	Houdek, Roman Waterloo Goodwill	0 min, 25.84 sec	2nd
6316	Klassen, Scott Waterloo Goodwill	0 min, 27.79 sec	3rd
6304	Brandenburg, Michael Waterloo Goodwill	0 min, 29.63 sec	4th





Divisio	n: 27		
Bib#	Name	Final Score	Place
6336	Soy, Joseph (Joe) Waterloo Goodwill	0 min, 33.68 sec	1st



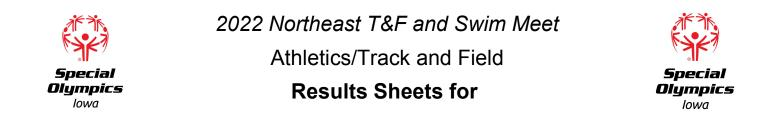


Divisio	n: 28		
Bib#	Name	Final Score	Place
6286	McMillan, Tom Oelwein Huskies	0 min, 21.10 sec	1st





Divisio	n: 29		
Bib#	Name	Final Score	Place
6321	McFee, Marvin Waterloo Goodwill	0 min, 23.34 sec	1st



Division: 30				
Bib#	Name	Final Score	Place	
6252	Moore, Stewart Fayette Co Team Shooting Stars	0 min, 22.87 sec	1st	
6320	McFee, Gary Waterloo Goodwill	0 min, 33.16 sec	2nd	





Divisio	n: 31		
Bib#	Name	Final Score	Place
6322	McFee, Richard Waterloo Goodwill	0 min, 37.35 sec	1st



Athletics/Track and Field

Results Sheets for

AT 100M Walk



Division: F1				
Bib#	Name	Final Score	Place	
6249	Kalenske, Kim Fayette Co Team Shooting Stars	1 min, 27.00 sec	1st	




Athletics/Track and Field



AT 100M Walk



Divisio	Division: F2				
Bib#	Name	Final Score	Place		
6335	Sommerfeldt, Kimberlyn Waterloo Goodwill	0 min, 57.46 sec	1st		



Divisic	Division: F3					
Bib#	Name	Final Score	Place			
6317	Kreb, Jody Waterloo Goodwill	0 min, 55.46 sec	1st			
6315	Kirk, Amber Waterloo Goodwill	0 min, 54.37 sec	2nd			



Athletics/Track and Field



Divisio	n: F4		
Bib#	Name	Final Score	Place
6245	Bass, Heather Fayette Co Team Shooting Stars	1 min, 33.00 sec	1st





Divisio	Division: F5				
Bib#	Name	Final Score	Place		
6339	Yarrington, Teresa Waterloo Goodwill	0 min, 52.78 sec	1st		



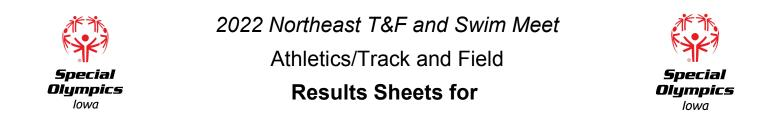


Division: F6				
Bib#	Name	Final Score	Place	
6305	Craun, Kayla Waterloo Goodwill	1 min, 12.58 sec	1st	





Divisio	Division: M1				
Bib#	Name	Final Score	Place		
6323	McKinley, Austin Waterloo Goodwill	0 min, 55.67 sec	1st		




Divisio	Division: M2					
Bib#	Name	Final Score	Place			
6251	Leisinger, Andrew Fayette Co Team Shooting Stars	1 min, 11.00 sec	1st			
6341	Zuck, Michael (Mike) Waterloo Goodwill	1 min, 13.48 sec	2nd			






Divisio	n: M3		
Bib#	Name	Final Score	Place
6302	Bess, Brian Waterloo Goodwill	0 min, 50.27 sec	1st



Divisio	Division: M4					
Bib#	Name	Final Score	Place			
6248	Gonzalez, Jose (Joey) Fayette Co Team Shooting Stars	1 min, 8.00 sec	1st			
6307	Fraser, Matt Waterloo Goodwill	1 min, 1.58 sec	2nd			

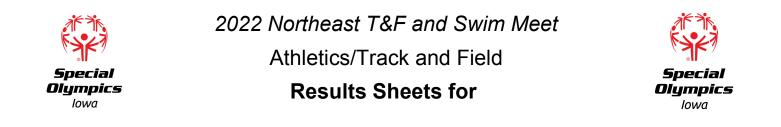


Division: M5				
Bib#	Name	Final Score	Place	
6333	Siebel, Mark Waterloo Goodwill	0 min, 54.25 sec	1st	
6326	Pierce, Roger Waterloo Goodwill	0 min, 58.70 sec	2nd	





Divisio	Division: M6				
Bib#	Name	Final Score	Place		
6332	Schares, Eugene Waterloo Goodwill	1 min, 7.17 sec	1st		



Divisio	Division: M7					
Bib#	Name	Final Score	Place			
6327	Pines, LeeRoy Waterloo Goodwill	1 min, 28.09 sec	1st			
6319	Matthias, Duane Waterloo Goodwill	1 min, 22.39 sec	2nd			



Athletics/Track and Field

Results Sheets for

AT 400M Race Walk



Divisio	n: M1		
Bib#	Name	Final Score	Place
6281	Heinze, John Oelwein Huskies	3 min, 44.06 sec	1st



Athletics/Track and Field

Results Sheets for

AT 800M Race Walk



Divisio	n: F1		
Bib#	Name	Final Score	Place
6253	Oelrich, Christine Fayette Co Team Shooting Stars	7 min, 34.00 sec	1st



Athletics/Track and Field

Results Sheets for

AT 800M Race Walk



Divisio	n: M1		
Bib#	Name	Final Score	Place
6254	Rau, Chad Fayette Co Team Shooting Stars	8 min, 10.38 sec	1st



Athletics/Track and Field



Divisio	n: M2		
Bib#	Name	Final Score	Place
6247	Catt, Neal Fayette Co Team Shooting Stars	8 min, 12.00 sec	1st



Athletics/Track and Field

Results Sheets for

AT 25M Walk With Me



Divisio	n: F1		
Bib#	Name	Final Score	Place
6197	Sauer, Paetra Bremer Co Dreamrollers	0 min, 26.56 sec	1st



Athletics/Track and Field

Results Sheets for

AT 25M Walk With Me



Divisio	n: M1		
Bib#	Name	Final Score	Place
6272	Young, Michael Edward Nora Springs Central Springs CSD	0 min, 12.57 sec	1st



Athletics/Track and Field



Divisio	n: M2		
Bib#	Name	Final Score	Place
6259	Christensen, Cole Manchester West Delaware Hawks	0 min, 22.38 sec	1st



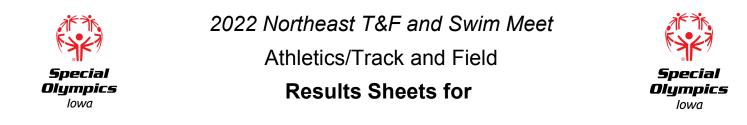
Athletics/Track and Field



Results Sheets for

AT 4X100 M Unified Relay

Divisio	on: F1		
Bib#	Name	Final Score	Place
6219	Posekany, Hannah Cedar Falls Schools	1 min, 32.00 sec	1st
6227	Craig, Cassidy Joy Cedar Falls Schools	1 min, 32.00 sec	1st
6226	Buccholz, Kylie Cedar Falls Schools	1 min, 32.00 sec	1st



Divisio	n: M2		
Bib#	Name	Final Score	Place
6229	Irwin, Darby Cedar Falls Schools	1 min, 24.00 sec	1st
6211	Klemz, Kole Cedar Falls Schools	1 min, 24.00 sec	1st
6205	Ferrell, Hannah Cedar Falls Schools	1 min, 24.00 sec	1st
6230	Thomas, Ella Cedar Falls Schools	1 min, 24.00 sec	1st





Divisic	on: M3		
Bib#	Name	Final Score	Place
6220	Puls, Jack Cedar Falls Schools	1 min, 10.00 sec	1st
6228	Ferguson, Jonathan Cedar Falls Schools	1 min, 10.00 sec	1st
6207	Gleissner, Dakota Cedar Falls Schools	1 min, 10.00 sec	1st
6218	Peters-Sharp, Cameron Cedar Falls Schools	1 min, 10.00 sec	1st



Athletics/Track and Field



Divisio	n:		
Bib#	Name	Final Score	Place
6226	Buccholz, Kylie Cedar Falls Schools		1st
6227	Craig, Cassidy Joy Cedar Falls Schools		1st
6228	Ferguson, Jonathan Cedar Falls Schools		1st
6205	Ferrell, Hannah Cedar Falls Schools		1st
6220	Puls, Jack Cedar Falls Schools		1st
6218	Peters-Sharp, Cameron Cedar Falls Schools		1st
6219	Posekany, Hannah Cedar Falls Schools		1st
6230	Thomas, Ella Cedar Falls Schools		1st
6211	Klemz, Kole Cedar Falls Schools		1st
6207	Gleissner, Dakota Cedar Falls Schools		1st





Divisio	n:		
Bib#	Name	Final Score	Place
6229	Irwin, Darby Cedar Falls Schools		1st



Athletics/Track and Field



Results Sheets for

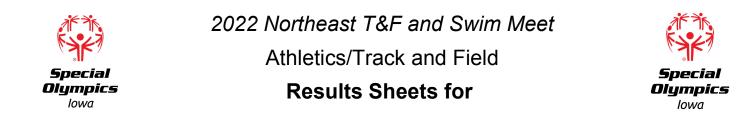
AT 4X100 Race Walk Relay

Divisic	n: F1		
Bib#	Name	Final Score	Place
6253	Oelrich, Christine Fayette Co Team Shooting Stars	3 min, 28.07 sec	1st
6250	Kiel, Candace (Candy) Fayette Co Team Shooting Stars	3 min, 28.07 sec	1st
6249	Kalenske, Kim Fayette Co Team Shooting Stars	3 min, 28.07 sec	1st
6246	Brown, Becca Fayette Co Team Shooting Stars	3 min, 28.07 sec	1st





Divisio	n: M1		
Bib#	Name	Final Score	Place
6339	Yarrington, Teresa Waterloo Goodwill	3 min, 27.05 sec	1st
6302	Bess, Brian Waterloo Goodwill	3 min, 27.05 sec	1st
6333	Siebel, Mark Waterloo Goodwill	3 min, 27.05 sec	1st
6315	Kirk, Amber Waterloo Goodwill	3 min, 27.05 sec	1st
6317	Kreb, Jody Waterloo Goodwill	3 min, 54.06 sec	2nd
6326	Pierce, Roger Waterloo Goodwill	3 min, 54.06 sec	2nd
6335	Sommerfeldt, Kimberlyn Waterloo Goodwill	3 min, 54.06 sec	2nd
6307	Fraser, Matt Waterloo Goodwill	3 min, 54.06 sec	2nd



Divisio	on: M2		
Bib#	Name	Final Score	Place
6303	Bingaman, Judy Waterloo Goodwill	5 min, 16.00 sec	
6327	Pines, LeeRoy Waterloo Goodwill	5 min, 16.00 sec	
6334	Slaughter, Elizabeth Waterloo Goodwill	5 min, 16.00 sec	
6322	McFee, Richard Waterloo Goodwill	5 min, 16.00 sec	
6319	Matthias, Duane Waterloo Goodwill	5 min, 54.00 sec	1st
6332	Schares, Eugene Waterloo Goodwill	5 min, 54.00 sec	1st
6341	Zuck, Michael (Mike) Waterloo Goodwill	5 min, 54.00 sec	1st
6305	Craun, Kayla Waterloo Goodwill	5 min, 54.00 sec	1st



Athletics/Track and Field



Divisio	on: M3		
Bib#	Name	Final Score	Place
6254	Rau, Chad Fayette Co Team Shooting Stars	4 min, 7.00 sec	1st
6251	Leisinger, Andrew Fayette Co Team Shooting Stars	4 min, 7.00 sec	1st
6247	Catt, Neal Fayette Co Team Shooting Stars	4 min, 7.00 sec	1st
6248	Gonzalez, Jose (Joey) Fayette Co Team Shooting Stars	4 min, 7.00 sec	1st



Athletics/Track and Field



Results Sheets for

AT 4X100 Race Walk Unified Relay

Divisio	on: M1		
Bib#	Name	Final Score	Place
6256	Kalenske, Jordan Fayette Co Team Shooting Stars	4 min, 10.00 sec	1st
6252	Moore, Stewart Fayette Co Team Shooting Stars	4 min, 10.00 sec	1st
6245	Bass, Heather Fayette Co Team Shooting Stars	4 min, 10.00 sec	1st
6255	Brown, Rusty Fayette Co Team Shooting Stars	4 min, 10.00 sec	1st



Athletics/Track and Field



Results Sheets for

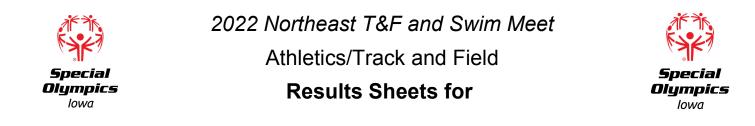
AT 4X100 Run Relay

Divisio	n: F1		
Bib#	Name	Final Score	Place
6328	Powell, Amy Waterloo Goodwill	1 min, 35.53 sec	1st
6300	Bauler, Amanda Waterloo Goodwill	1 min, 35.53 sec	1st
6306	Dusold, Korin Waterloo Goodwill	1 min, 35.53 sec	1st
6312	Hessefort, Alicia Waterloo Goodwill	1 min, 35.53 sec	1st





Divisio	n: F2		
Bib#	Name	Final Score	Place
6325	Paton, Kylie Waterloo Goodwill	1 min, 56.94 sec	1st
6329	Reiss, Cheyenne Waterloo Goodwill	1 min, 56.94 sec	1st
6310	Henriksen, Morgan Waterloo Goodwill	1 min, 56.94 sec	1st
6299	Ackerman, McKenzie Waterloo Goodwill	1 min, 56.94 sec	1st

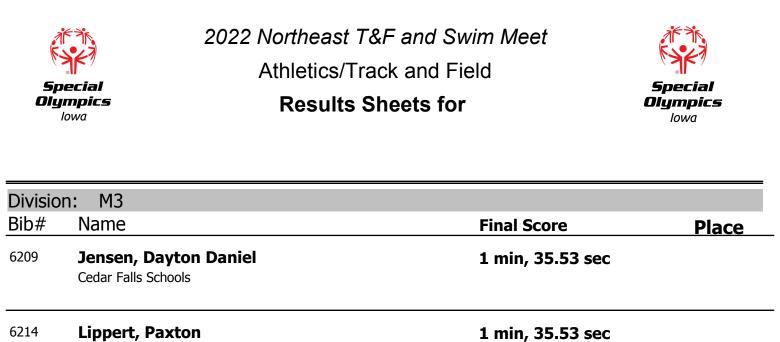


Divisio	Division: M1			
Bib#	Name	Final Score	Place	
6223	Thornton, Noah Cedar Falls Schools	1 min, 38.72 sec	1st	
6213	Leacox, Davyd Cedar Falls Schools	1 min, 38.72 sec	1st	
6210	Jensen, Maya Helen Cedar Falls Schools	1 min, 38.72 sec	1st	
6203	Blake, Shelby Cedar Falls Schools	1 min, 38.72 sec	1st	





Divisio	n: M2		
Bib#	Name	Final Score	Place
6279	Carreon, Immanuel Oelwein Huskies	1 min, 12.84 sec	1st
6280	Carver, Victor (Vic) Oelwein Huskies	1 min, 12.84 sec	1st
6285	Klingman, Benjamin (Ben) Oelwein Huskies	1 min, 12.84 sec	1st
6274	Behrends, Charlene Oelwein Huskies	1 min, 12.84 sec	1st



Cedar Falls Schools


6202	Banks, Preston
	Cedar Falls Schools

6201 Adelmund, Jayson

Cedar Falls Schools

1 min, 35.53 sec

1 min, 35.53 sec

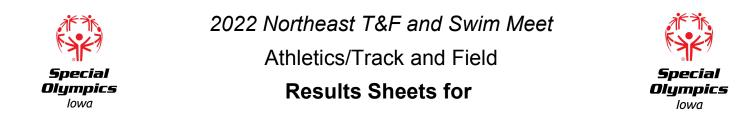


Divisio	Division: M4				
Bib#	Name	Final Score	Place		
6278	Carreon, Christopher Oelwein Huskies	1 min, 24.31 sec	1st		
6287	Trevino, Mark Oelwein Huskies	1 min, 24.31 sec	1st		
6277	Canfield, Seth Oelwein Huskies	1 min, 24.31 sec	1st		





Divisio	n: M5		
Bib#	Name	Final Score	Place
6313	Houdek, Roman Waterloo Goodwill	1 min, 50.00 sec	1st
6330	Salisbury, Jeffrey (Jeff) Waterloo Goodwill	1 min, 50.00 sec	1st
6304	Brandenburg, Michael Waterloo Goodwill	1 min, 50.00 sec	1st
6318	Lawton, Matthew Waterloo Goodwill	1 min, 50.00 sec	1st
6340	Zika, Travis Waterloo Goodwill	2 min, 12.00 sec	2nd
6324	Novey, Lukas Waterloo Goodwill	2 min, 12.00 sec	2nd
6311	Hess, Daniel (Danny) Waterloo Goodwill	2 min, 12.00 sec	2nd
6331	Sankey, James Waterloo Goodwill	2 min, 12.00 sec	2nd



Divisio	n: M6		
Bib#	Name	Final Score	Place
6321	McFee, Marvin Waterloo Goodwill	1 min, 40.91 sec	1st
6309	Heise, Allen Waterloo Goodwill	1 min, 40.91 sec	1st
6301	Berger, Michael Waterloo Goodwill	1 min, 40.91 sec	1st
6338	Wyant, Travis Waterloo Goodwill	1 min, 40.91 sec	1st





Divisio	on: M7		
Bib#	Name	Final Score	Place
6320	McFee, Gary Waterloo Goodwill	2 min, 7.97 sec	1st
6308	Griffin, Jaymason Waterloo Goodwill	2 min, 7.97 sec	1st
6336	Soy, Joseph (Joe) Waterloo Goodwill	2 min, 7.97 sec	1st
6316	Klassen, Scott Waterloo Goodwill	2 min, 7.97 sec	1st



Athletics/Track and Field Results Sheets for





Divisio	n: 1		
Bib#	Name	Final Score	Place
6195	Pleas, Sierra Bremer Co Dreamrollers	0 min, 24.88 sec	1st



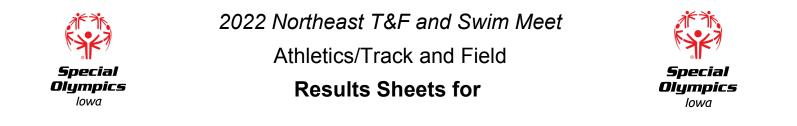
Athletics/Track and Field



Results Sheets for

AT 50M Walk

Divisio	n: 2		
Bib#	Name	Final Score	Place
6193	Lahr, Stacey Bremer Co Dreamrollers	0 min, 24.66 sec	1st



Division	ı: 3		
Bib#	Name	Final Score	Place
6242	Quam, Brandon		

Decorah Schools



Athletics/Track and Field

Results Sheets for



AT Mini Javelin 300gr Female / Male 8-15

Divisio	n: F1		
Bib#	Name	Final Score	Place
6249	Kalenske, Kim Fayette Co Team Shooting Stars	4m, 80.00cm	1st




Athletics/Track and Field



Results Sheets for

AT Mini Javelin 300gr Female / Male 8-15

Divisic	Division: F2					
Bib#	Name	Final Score	Place			
6221	Roby, Alisea Cedar Falls Schools	4m, 97.00cm	1st			
6217	Olson, Tavia Jamison Cedar Falls Schools	4m, 97.00cm	1st			



Divisio	Division: F3					
Bib#	Name	Final Score	Place			
6253	Oelrich, Christine Fayette Co Team Shooting Stars	6m, 60.00cm	1st			
6245	Bass, Heather Fayette Co Team Shooting Stars	4m, 20.00cm	2nd			





Divisio	n: F4		
Bib#	Name	Final Score	Place
6317	Kreb, Jody Waterloo Goodwill	8m, 10.00cm	1st



Athletics/Track and Field

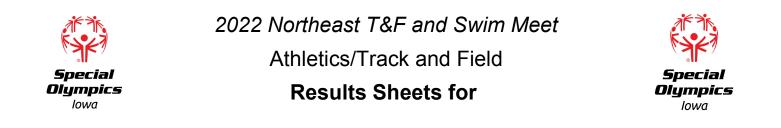


Divisio	n: F5		
Bib#	Name	Final Score	Place
6274	Behrends, Charlene Oelwein Huskies	10m, 70.00cm	1st





Divisio	n: M1		
Bib#	Name	Final Score	Place
6211	Klemz, Kole Cedar Falls Schools	4m, 55.00cm	1st



Divisio	Division: M2					
Bib#	Name	Final Score	Place			
6202	Banks, Preston Cedar Falls Schools	11m, 70.00cm	1st			
6214	Lippert, Paxton Cedar Falls Schools	10m, 10.00cm	2nd			



Athletics/Track and Field



Divisior	Division: M3					
Bib#	Name	Final Score	Place			
6223	Thornton, Noah Cedar Falls Schools	8m, 10.00cm				



Athletics/Track and Field

Results Sheets for

AT Mini Javelin 400gr Men



Divisio	n: M1		
Bib#	Name	Final Score	Place
6288	Arends, Robert (RJ) Rudd Rockford Marble Rock Sch	5m, 90.00cm	1st



Athletics/Track and Field

Results Sheets for

AT Mini Javelin 400gr Men



Divisio	n: M2		
Bib#	Name	Final Score	Place
6218	Peters-Sharp, Cameron Cedar Falls Schools	8m, 70.00cm	1st





Division: M3				
Bib#	Name	Final Score	Place	
6222	Theesfeld, Jace Douglas Cedar Falls Schools	11m, 70.00cm	1st	



Athletics/Track and Field



Divisior	ו: M4		
Bib#	Name	Final Score	Place
6278	Carreon, Christopher Oelwein Huskies	13m, 90.00cm	1st





Divisio	Division: M5				
Bib#	Name	Final Score	Place		
6331	Sankey, James Waterloo Goodwill	10m, 50.00cm	1st		



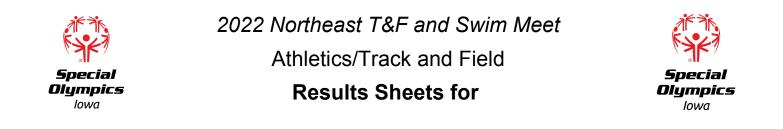


Divisio	n: M6		
Bib#	Name	Final Score	Place
6338	Wyant, Travis Waterloo Goodwill	9m, 50.00cm	1st





Divisio	Division: M7				
Bib#	Name	Final Score	Place		
6281	Heinze, John Oelwein Huskies	20m, 60.00cm	1st		



Division: M8					
Bib#	Name	Final Score	Place		
6252	Moore, Stewart Fayette Co Team Shooting Stars	13m, 30.00cm	1st		
6326	Pierce, Roger Waterloo Goodwill	6m, 60.00cm	2nd		



Athletics/Track and Field

Results Sheets for

AT Running Long Jump



Division: M1				
Bib#	Name	Final Score	Place	
6287	Trevino, Mark Oelwein Huskies	2m, 80.00cm	1st	



Athletics/Track and Field

Results Sheets for

AT Shotput-Men



Division: M01				
Bib#	Name	Final Score	Place	
6237	Lippe, John Decorah Schools	2m, 0.00cm	1st	



Athletics/Track and Field

Results Sheets for

AT Shotput-Men



Division: M03				
Bib#	Name	Final Score	Place	
6241	Pleggenkuhle, Wyatt Decorah Schools	5m, 25.00cm	1st	





Divisio	n: M04		
Bib#	Name	Final Score	Place
6239	Lopez-Garica, Juan Decorah Schools	6m, 0.00cm	1st



Athletics/Track and Field




Divisio	Division: M05				
Bib#	Name	Final Score	Place		
6343	Schlawin, Carter West Union North Fayette Valley	6m, 90.00cm	1st		

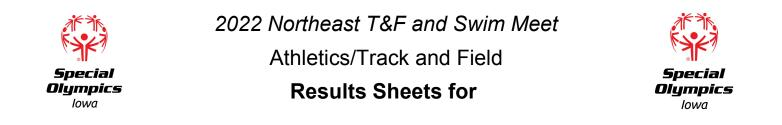




Division: M06			
Bib#	Name	Final Score	Place
6295	Kruse, Jesse James St Ansgar Schools	9m, 40.00cm	1st
6207	Gleissner, Dakota Cedar Falls Schools	8m, 70.00cm	2nd
6199	Wiebbecke, Henry Bremer Co Dreamrollers	8m, 50.00cm	3rd
6232	Bean, Timothy Decorah Schools	8m, 30.00cm	4th
6337	Westergreen, Tim Waterloo Goodwill	7m, 10.00cm	5th



Division: M07					
Bib#	Name	Final Score	Place		
6318	Lawton, Matthew Waterloo Goodwill	5m, 40.00cm	1st		
6301	Berger, Michael Waterloo Goodwill	3m, 40.00cm	2nd		

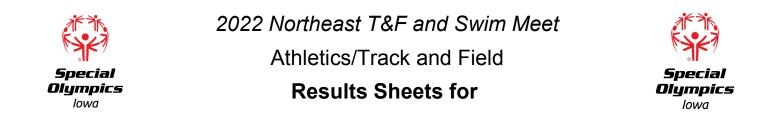


Division: M08					
Bib#	Name	Final Score	Place		
6340	Zika, Travis Waterloo Goodwill	7m, 6.00cm	1st		
6309	Heise, Allen Waterloo Goodwill	7m, 0.00cm	2nd		





Divisio	Division: M09				
Bib#	Name	Final Score	Place		
6307	Fraser, Matt Waterloo Goodwill	7m, 0.00cm	1st		



Division: M10					
Bib#	Name	Final Score	Place		
6304	Brandenburg, Michael Waterloo Goodwill	5m, 20.00cm	1st		
6302	Bess, Brian Waterloo Goodwill	4m, 20.00cm	2nd		





Divisio	n: M11		
Bib#	Name	Final Score	Place
6313	Houdek, Roman Waterloo Goodwill	6m, 20.00cm	1st





Divisio	n: M12		
Bib#	Name	Final Score	Place
6282	Heinze, Zachary (Zach) Oelwein Huskies	8m, 80.00cm	1st





Divisio	n: M13		
Bib#	Name	Final Score	Place
6286	McMillan, Tom Oelwein Huskies	6m, 50.00cm	1st



Athletics/Track and Field

Results Sheets for

AT Shotput-Women



Divisio	Division: F1				
Bib#	Name	Final Score	Place		
6216	Mortl - Martin, Adia Cedar Falls Schools	2m, 60.00cm	1st		



Athletics/Track and Field

Results Sheets for

AT Shotput-Women



Divisio	Division: F2				
Bib#	Name	Final Score	Place		
6219	Posekany, Hannah Cedar Falls Schools	3m, 9.00cm	1st		





Divisio	n: F3		
Bib#	Name	Final Score	Place
6328	Powell, Amy Waterloo Goodwill	4m, 6.00cm	1st





Divisio	n: F4		
Bib#	Name	Final Score	Place
6315	Kirk, Amber Waterloo Goodwill	5m, 9.00cm	1st



Athletics/Track and Field

Results Sheets for

AT Softball Throw



Divisio	n: F01		
Bib#	Name	Final Score	Place
6262	Knapp, Katie Kay Manchester West Delaware Hawks	10m, 30.00cm	1st



Athletics/Track and Field

Results Sheets for

AT Softball Throw



Divisio	n: F02		
Bib#	Name	Final Score	Place
6203	Blake, Shelby Cedar Falls Schools	7m, 70.00cm	1st





Divisio	n: F03		
Bib#	Name	Final Score	Place
6292	Chiasson, Olivia Jean St Ansgar Schools	5m, 90.00cm	1st





Divisic	n: F04		
Bib#	Name	Final Score	Place
6196	Pugh, Kemree Bremer Co Dreamrollers	12m, 50.00cm	1st
6215	McCormick, Kayla Cedar Falls Schools	11m, 20.00cm	2nd
6190	Hagarty, Sylvia Josephine Bremer Co Dreamrollers	8m, 30.00cm	3rd
6297	Curtis, Raelyn Starmont CSD	6m, 50.00cm	4th





Divisio	n: F05		
Bib#	Name	Final Score	Place
6205	Ferrell, Hannah Cedar Falls Schools	12m, 60.00cm	1st



Athletics/Track and Field



Divisio	n: F06		
Bib#	Name	Final Score	Place
6210	Jensen, Maya Helen Cedar Falls Schools	14m, 90.00cm	1st



Athletics/Track and Field



Divisior	n: F07		
Bib#	Name	Final Score	Place
6290	Bergeron, Deceanna St Ansgar Schools	19m, 80.00cm	1st



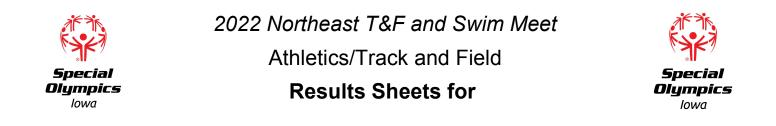


Divisio	n: F08		
Bib#	Name	Final Score	Place
6198	Scribner, Lauren Bremer Co Dreamrollers	2m, 50.00cm	1st





Divisio	n: F10		
Bib#	Name	Final Score	Place
6240	Miller, Klaressa Decorah Schools	8m, 30.00cm	1st



Divisic	Division: F11					
Bib#	Name	Final Score	Place			
6244	Wilkerson, Francesca Decorah Schools	9m, 90.00cm	1st			
6235	Kalvelage, Allison Decorah Schools	9m, 90.00cm	1st			



Athletics/Track and Field



Divisio	Division: F12				
Bib#	Name	Final Score	Place		
6263	Moreno, Mia Manchester West Delaware Hawks	7m, 40.00cm	1st		





Divisio	n: F13		
Bib#	Name	Final Score	Place
6305	Craun, Kayla Waterloo Goodwill	2m, 60.00cm	1st





Divisio	Division: F14				
Bib#	Name	Final Score	Place		
6191	Hart, McKenna Bremer Co Dreamrollers	7m, 60.00cm	1st		





Divisio	n: F15		
Bib#	Name	Final Score	Place
6195	Pleas, Sierra Bremer Co Dreamrollers	9m, 30.00cm	1st





Divisic	n: F16		
Bib#	Name	Final Score	Place
6284	Ingels, Kameryn Oelwein Huskies	11m, 80.00cm	1st
6329	Reiss, Cheyenne Waterloo Goodwill	11m, 0.00cm	2nd
6335	Sommerfeldt, Kimberlyn Waterloo Goodwill	10m, 50.00cm	3rd
6299	Ackerman, McKenzie Waterloo Goodwill	9m, 0.00cm	4th



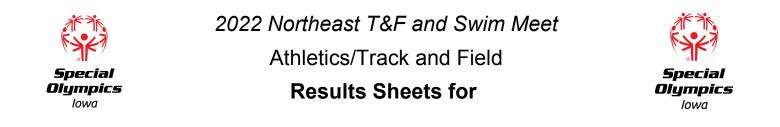


Divisio	n: F17		
Bib#	Name	Final Score	Place
6208	Gutknecht, Jennifer Cedar Falls Schools	10m, 90.00cm	1st

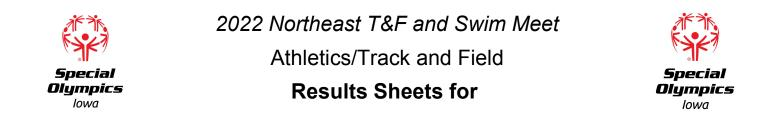




Divisio	Division: F18				
Bib#	Name	Final Score	Place		
6334	Slaughter, Elizabeth Waterloo Goodwill	7m, 20.00cm	1st		



Division: F19					
Bib#	Name	Final Score	Place		
6310	Henriksen, Morgan Waterloo Goodwill	10m, 60.00cm	1st		
6325	Paton, Kylie Waterloo Goodwill	9m, 80.00cm	2nd		




Division: F20					
Bib#	Name	Final Score	Place		
6312	Hessefort, Alicia Waterloo Goodwill	20m, 30.00cm	1st		
6306	Dusold, Korin Waterloo Goodwill	16m, 20.00cm	2nd		





Divisio	n: F21		
Bib#	Name	Final Score	Place
6303	Bingaman, Judy Waterloo Goodwill	8m, 90.00cm	1st



Division: F22				
Bib#	Name	Final Score	Place	
6193	Lahr, Stacey Bremer Co Dreamrollers	11m, 30.00cm	1st	
6339	Yarrington, Teresa Waterloo Goodwill	9m, 40.00cm	2nd	





Divisio	Division: M01				
Bib#	Name	Final Score	Place		
6269	Lackland, William Torean Nora Springs Central Springs CSD	10m, 40.00cm	1st		



Athletics/Track and Field




Divisio	Division: M02				
Bib#	Name	Final Score	Place		
6265	Brown, Parker Nora Springs Central Springs CSD	22m, 90.00cm	1st		



Athletics/Track and Field



Divisio	n: M03		
Bib#	Name	Final Score	Place
6267	Espinosa, Elih Nora Springs Central Springs CSD	32m, 0.00cm	1st

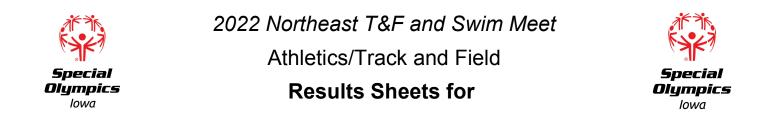


Divisic Bib#	Division: M05 Bib# Name Final Score Place					
	Name	Final Score	Place			
6283	Ingels, Cullen Oelwein Huskies	11m, 30.00cm	1st			
6231	Bean, Daniel Decorah Schools	8m, 80.00cm	2nd			
6212	Krall, Jaylan Cedar Falls Schools	6m, 10.00cm	3rd			

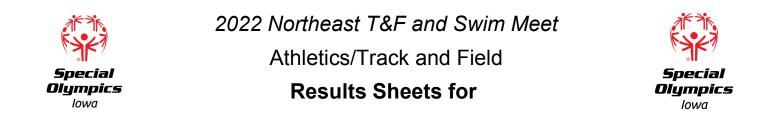




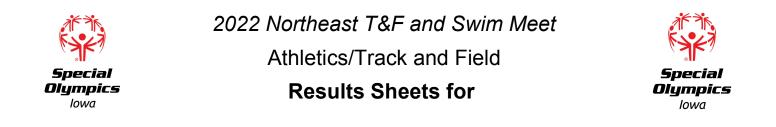
Divisio	n: M06		
Bib#	Name	Final Score	Place
6293	James, Jase St Ansgar Schools	6m, 70.00cm	1st



Divisio	n: M07		
Bib#	Name	Final Score	Place
6264	Slaymaker, Noah Manchester West Delaware Hawks	13m, 0.00cm	1st
6209	Jensen, Dayton Daniel Cedar Falls Schools	10m, 30.00cm	2nd
6308	Griffin, Jaymason Waterloo Goodwill	6m, 70.00cm	3rd



Divisio	on: M08		
Bib#	Name	Final Score	Place
6213	Leacox, Davyd Cedar Falls Schools	14m, 40.00cm	1st
6291	Chiassen, David St Ansgar Schools	11m, 20.00cm	2nd
		9m, 60.00cm	




Divisic	on: M09		
Bib#	Name	Final Score	Place
6258	Bemer, Logan Manchester West Delaware Hawks	21m, 10.00cm	1st
6268	Jones, Logan Nora Springs Central Springs CSD	16m, 0.00cm	2nd
6260	Drapeaux, Jonathan Manchester West Delaware Hawks	14m, 20.00cm	3rd





Divisio	n: M10		
Bib#	Name	Final Score	Place
6296	Thormes, Carter St Ansgar Schools	32m, 0.00cm	1st



Division	: M11		
Bib#	Name	Final Score	Place
6242	Quam, Brandon		

Decorah Schools





Divisio	n: M12		
Bib#	Name	Final Score	Place
6243	Schaller, Andrew Decorah Schools	2m, 50.00cm	1st





Divisio	n: M13		
Bib#	Name	Final Score	Place
6204	Elser, Joseph (Joey) Cedar Falls Schools	9m, 60.00cm	1st



Athletics/Track and Field

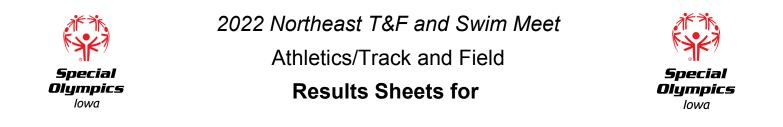


Divisio	Division: M14				
Bib#	Name	Final Score	Place		
6259	Christensen, Cole Manchester West Delaware Hawks	3m, 90.00cm	1st		





Divisio	Division: M15				
Bib#	Name	Final Score	Place		
6342	Young, Mark (Thomas) Waterloo West HS	8m, 50.00cm	1st		



Divisio	on: M16		
Bib#	Name	Final Score	Place
6261	Horn, Jason Manchester West Delaware Hawks	23m, 30.00cm	1st
6298	Klink, Jared Starmont CSD	7m, 10.00cm	2nd



Athletics/Track and Field



Divisio	n: M17		
Bib#	Name	Final Score	Place
6289	Nobbs, Ean Rudd Rockford Marble Rock Sch	17m, 50.00cm	1st





Divisio	n: M18		
Bib#	Name	Final Score	Place
6294	Kruse, Jaret St Ansgar Schools	30m, 10.00cm	1st





Divisio	Division: M19				
Bib#	Name	Final Score	Place		
6200	Wiebbecke, Robert Bremer Co Dreamrollers	8m, 50.00cm	1st		



Athletics/Track and Field



Divisio	Division: M20				
Bib#	Name	Final Score	Place		
6251	Leisinger, Andrew Fayette Co Team Shooting Stars	6m, 20.00cm	1st		






Divisio	n: M21		
Bib#	Name	Final Score	Place
6192	Lahr, Andrew (Andy) Bremer Co Dreamrollers	11m, 20.00cm	1st





Divisio	Division: M22				
Bib#	Name	Final Score	Place		
6341	Zuck, Michael (Mike) Waterloo Goodwill	10m, 40.00cm	1st		



Divisio	Division: M23					
Bib#	Name	Final Score	Place			
6285	Klingman, Benjamin (Ben) Oelwein Huskies	23m, 60.00cm	1st			
6323	McKinley, Austin Waterloo Goodwill	18m, 50.00cm	2nd			





Divisio	Division: M24				
Bib#	Name	Final Score	Place		
6277	Canfield, Seth Oelwein Huskies	16m, 90.00cm	1st		





Divisio	n: M25		
Bib#	Name	Final Score	Place
6324	Novey, Lukas Waterloo Goodwill	13m, 10.00cm	1st



Athletics/Track and Field




Divisio	Division: M26				
Bib#	Name	Final Score	Place		
6254	Rau, Chad Fayette Co Team Shooting Stars	6m, 70.00cm	1st		





Divisio	n: M27		
Bib#	Name	Final Score	Place
6194	Olson, Chad Bremer Co Dreamrollers	11m, 30.00cm	1st




Division: M28				
Bib#	Name	Final Score	Place	
6316	Klassen, Scott Waterloo Goodwill	12m, 25.00cm	1st	
6314	Johnson, Robert (Bobby) Waterloo Goodwill	9m, 30.00cm	2nd	





Divisio	n: M29		
Bib#	Name	Final Score	Place
6336	Soy, Joseph (Joe) Waterloo Goodwill	12m, 90.00cm	1st



Division: M30				
Bib#	Name	Final Score	Place	
6248	Gonzalez, Jose (Joey) Fayette Co Team Shooting Stars	16m, 10.00cm	1st	
6330	Salisbury, Jeffrey (Jeff) Waterloo Goodwill	12m, 0.00cm	2nd	





Divisio	n: M31		
Bib#	Name	Final Score	Place
6321	McFee, Marvin Waterloo Goodwill	9m, 30.00cm	1st





Divisio	n: M32		
Bib#	Name	Final Score	Place
6319	Matthias, Duane Waterloo Goodwill	11m, 20.00cm	1st
6332	Schares, Eugene Waterloo Goodwill	9m, 20.00cm	2nd
6327	Pines, LeeRoy Waterloo Goodwill	9m, 10.00cm	3rd
6333	Siebel, Mark Waterloo Goodwill	6m, 70.00cm	4th





Divisio	Division: M33				
Bib#	Name	Final Score	Place		
6322	McFee, Richard Waterloo Goodwill	13m, 90.00cm	1st		





Divisio	n: M34		
Bib#	Name	Final Score	Place
6320	McFee, Gary Waterloo Goodwill	13m, 20.00cm	1st



Athletics/Track and Field

Results Sheets for

AT Standing Long Jump



Divisio	n: F01		
Bib#	Name	Final Score	Place
6238	Lollar, Zoey Decorah Schools	0m, 51.00cm	1st



Athletics/Track and Field

Results Sheets for

AT Standing Long Jump



Divisio	n: F02		
Bib#	Name	Final Score	Place
6203	Blake, Shelby Cedar Falls Schools	0m, 29.00cm	1st



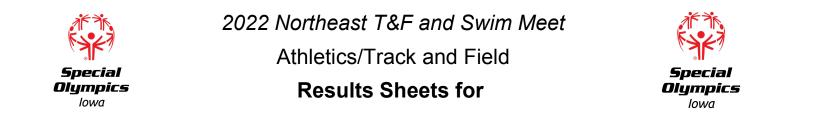


Divisio	n: F03		
Bib#	Name	Final Score	Place
6215	McCormick, Kayla Cedar Falls Schools	0m, 75.00cm	1st






Division: F04				
Bib#	Name	Final Score	Place	
6205	Ferrell, Hannah Cedar Falls Schools	1m, 17.00cm	1st	



Divisio	n: F05		
Bib#	Name	Final Score	Place
6216	Mortl - Martin, Adia Cedar Falls Schools		
6240	Miller, Klaressa Decorah Schools	1m, 10.00cm	1st



Divisic	n: F07		
Bib#	Name	Final Score	Place
6246	Brown, Becca Fayette Co Team Shooting Stars	1m, 60.00cm	1st
6221	Roby, Alisea Cedar Falls Schools	0m, 86.00cm	2nd
6217	Olson, Tavia Jamison Cedar Falls Schools	0m, 70.00cm	3rd





Divisio	Division: F08				
Bib#	Name	Final Score	Place		
6208	Gutknecht, Jennifer Cedar Falls Schools	1m, 8.00cm	1st		



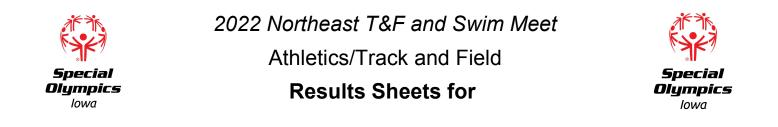


Divisio	n: F09		
Bib#	Name	Final Score	Place
6250	Kiel, Candace (Candy) Fayette Co Team Shooting Stars	1m, 62.00cm	1st







Divisio	n: M01		
Bib#	Name	Final Score	Place
6234	Hrdlicka, Donnie Decorah Schools	0m, 46.00cm	1st



Divisio	on: M02		
Bib#	Name	Final Score	Place
6214	Lippert, Paxton Cedar Falls Schools	1m, 30.00cm	1st
6201	Adelmund, Jayson Cedar Falls Schools	0m, 85.00cm	2nd
6212	Krall, Jaylan Cedar Falls Schools	0m, 58.00cm	3rd



Divisio	Division: M03				
Bib#	Name	Final Score	Place		
6202	Banks, Preston Cedar Falls Schools	1m, 30.00cm	1st		
6223	Thornton, Noah Cedar Falls Schools	0m, 92.00cm	2nd		
6211	Klemz, Kole Cedar Falls Schools	0m, 86.00cm	3rd		



Division: M04					
Bib#	Name	Final Score	Place		
6241	Pleggenkuhle, Wyatt Decorah Schools	1m, 39.00cm	1st		
6206	Fifield, Dakota Cedar Falls Schools	1m, 0.00cm	2nd		



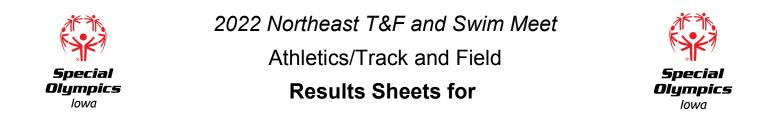


Divisio	n: M05		
Bib#	Name	Final Score	Place
6204	Elser, Joseph (Joey) Cedar Falls Schools	0m, 72.00cm	1st





Divisio	Division: M06				
Bib#	Name	Final Score	Place		
6218	Peters-Sharp, Cameron Cedar Falls Schools	1m, 29.00cm	1st		



Divisio	Division: M07					
Bib#	Name	Final Score	Place			
6207	Gleissner, Dakota Cedar Falls Schools	1m, 79.00cm	1st			
6222	Theesfeld, Jace Douglas Cedar Falls Schools	1m, 54.00cm	2nd			



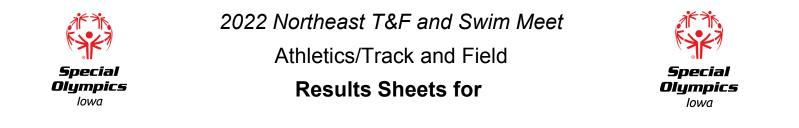


Divisio	n: M08		
Bib#	Name	Final Score	Place
6257	Ruiz, Dillon Hudson Ruiz	1m, 25.00cm	1st





Divisio	Division: M09				
Bib#	Name	Final Score	Place		
6311	Hess, Daniel (Danny) Waterloo Goodwill	2m, 2.00cm	1st		



Divisior	n: M10		
Bib#	Name	Final Score	Place
6247	Catt, Neal Fayette Co Team Shooting Stars	0m, 65.00cm	



Athletics/Track and Field

Results Sheets for

AT Tennis Ball Throw



Divisio	n: F1		
Bib#	Name	Final Score	Place
6236	Leuenberger, Kamryn Decorah Schools	0m, 43.00cm	1st



Athletics/Track and Field

Results Sheets for

AT Tennis Ball Throw



Divisio	n: F2		
Bib#	Name	Final Score	Place
6197	Sauer, Paetra Bremer Co Dreamrollers	0m, 40.00cm	1st



Athletics/Track and Field



Divisio	n: M1		
Bib#	Name	Final Score	Place
6273	Zobeck, Reggie Nora Springs Central Springs CSD	4m, 86.00cm	1st



Athletics/Track and Field



Divisio	Division: M2				
Bib#	Name	Final Score	Place		
6266	Buchite, Rory Nora Springs Central Springs CSD	4m, 28.00cm	1st		





Divisio	Division: M3				
Bib#	Name	Final Score	Place		
6270	Luttring, Odin Harley Nora Springs Central Springs CSD	9m, 64.00cm	1st		





Divisio	n: M4		
Bib#	Name	Final Score	Place
6272	Young, Michael Edward Nora Springs Central Springs CSD	6m, 60.00cm	1st



Athletics/Track and Field



Results Sheets for

ATWC 30M Motorized Straight

Divisio	Division: F1					
Bib#	Name	Final Score	Place			
6198	Scribner, Lauren Bremer Co Dreamrollers	0 min, 24.13 sec	1st			
0	Howe, Karrie Waterloo Goodwill	0 min, 46.20 sec	1st			



Swimming

Results Sheets for

SW 25YD Backstroke



Divisio	n: F2		
Bib#	Name	Final Score	Place
0	Young, Michele Waterloo Goodwill	0 min, 39.77 sec	1st



Swimming



Divisio	n: M2		
Bib#	Name	Final Score	Place
0	Deerfield, Marvin Waterloo Goodwill	0 min, 50.30 sec	1st



Swimming

Results Sheets for

SW 25YD Freestyle



Divisio	n: F_1		
Bib#	Name	Final Score	Place
0	Howe, Karrie Waterloo Goodwill	0 min, 33.89 sec	1st



Swimming

Results Sheets for

SW 25YD Freestyle



Divisio	n: F_2		
Bib#	Name	Final Score	Place
0	Young, Michele Waterloo Goodwill	0 min, 37.95 sec	1st



Swimming



Divisio	n: F_3		
Bib#	Name	Final Score	Place
0	Neher, Julea Waterloo Goodwill	1 min, 3.58 sec	1st



Swimming



Divisio	n: M_1		
Bib#	Name	Final Score	Place
0	Deerfield, Marvin Waterloo Goodwill	0 min, 47.12 sec	1st



Swimming



Divisio	n: M_2		
Bib#	Name	Final Score	Place
0	Nissen, Pat Waterloo Goodwill	0 min, 41.72 sec	1st



Swimming

Results Sheets for

SW 50YD Freestyle



Divisio	n: F1		
Bib#	Name	Final Score	Place
0	Scott, Olivia Waterloo Goodwill	0 min, 56.91 sec	1st



Swimming



SW 50YD Freestyle



Divisio	n: F2		
Bib#	Name	Final Score	Place
0	Neher, Julea Waterloo Goodwill	2 min, 42.07 sec	1st



Swimming



Divisio	n: M1		
Bib#	Name	Final Score	Place
0	Nissen, Pat Waterloo Goodwill	1 min, 56.64 sec	1st



Swimming Results Sheets for SW 100YD Freestyle



Divisio	n: F1		
Bib#	Name	Final Score	Place
0	Scott, Olivia Waterloo Goodwill	3 min, 12.22 sec	1st



Swimming



Results Sheets for SW 4X25YD Free Relay

Divisio	on: M1		
Bib#	Name	Final Score	Place
0	Young, Michele Waterloo Goodwill	2 min, 19.19 sec	1st
0	Deerfield, Marvin Waterloo Goodwill	2 min, 19.19 sec	1st
0	Howe, Karrie Waterloo Goodwill	2 min, 19.19 sec	1st
0	Scott, Olivia Waterloo Goodwill	2 min, 19.19 sec	1st